

## BGP Techniques for Internet Service Providers

Philip Smith <pfs@cisco.com>
APRICOT 2011
Hong Kong, SAR, China
15 - 25 February 2011

#### **Presentation Slides**

Will be available on

ftp://ftp-eng.cisco.com

/pfs/seminars/APRICOT2011-BGP-Techniques.pdf

And on the APRICOT 2011 website

Feel free to ask questions any time

## **BGP Techniques for Internet Service Providers**

- BGP Basics
- Scaling BGP
- Using Communities
- Deploying BGP in an ISP network



#### **BGP Basics**

What is BGP?

## **Border Gateway Protocol**

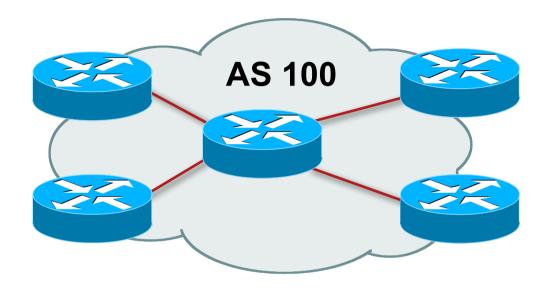
 A Routing Protocol used to exchange routing information between different networks
 Exterior gateway protocol

Described in RFC4271

RFC4276 gives an implementation report on BGP RFC4277 describes operational experiences using BGP

The Autonomous System is the cornerstone of BGP
 It is used to uniquely identify networks with a common routing policy

## **Autonomous System (AS)**



- Collection of networks with same routing policy
- Single routing protocol
- Usually under single ownership, trust and administrative control
- Identified by a unique 32-bit integer (ASN)

## **Autonomous System Number (ASN)**

Two ranges

0-65535 (original 16-bit range)

65536-4294967295 (32-bit range - RFC4893)

Usage:

0 and 65535 (reserved)

1-64495 (public Internet)

64496-64511 (documentation - RFC5398)

64512-65534 (private use only)

23456 (represent 32-bit range in 16-bit world)

65536-65551 (documentation - RFC5398)

65552-4294967295 (public Internet)

32-bit range representation specified in RFC5396
 Defines "asplain" (traditional format) as standard notation

## **Autonomous System Number (ASN)**

ASNs are distributed by the Regional Internet Registries

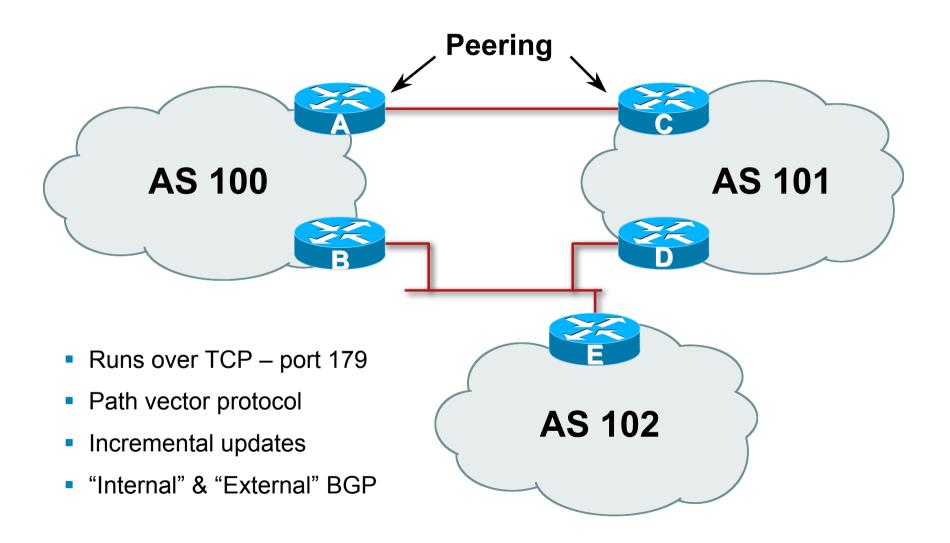
They are also available from upstream ISPs who are members of one of the RIRs

Current 16-bit ASN allocations up to 58367 have been made to the RIRs

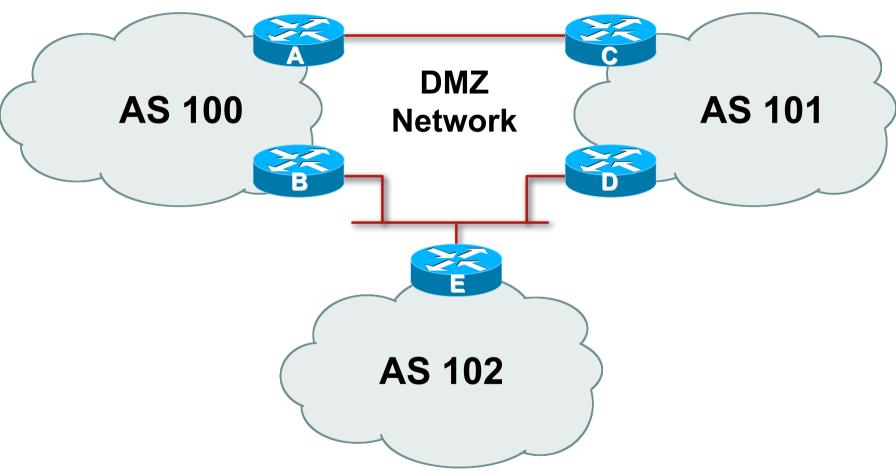
Around 3600 are visible on the Internet

- Each RIR has also received a block of 32-bit ASNs. Out of 1063 assignments, around 600 are visible on the Internet
- See www.iana.org/assignments/as-numbers

#### **BGP Basics**



## **Demarcation Zone (DMZ)**



Shared network between ASes

## **BGP General Operation**

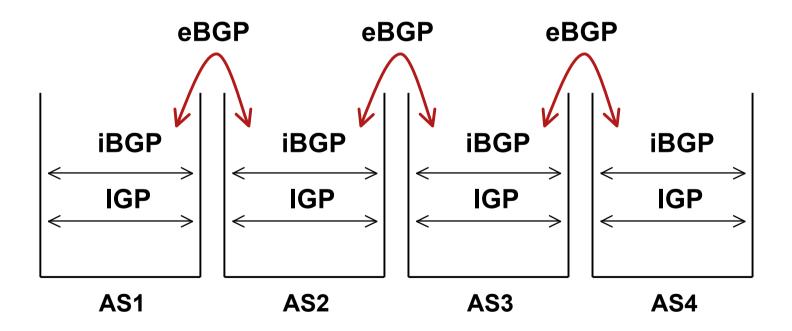
- Learns multiple paths via internal and external BGP speakers
- Picks the best path and installs in the forwarding table
- Best path is sent to external BGP neighbours
- Policies are applied by influencing the best path selection

#### eBGP & iBGP

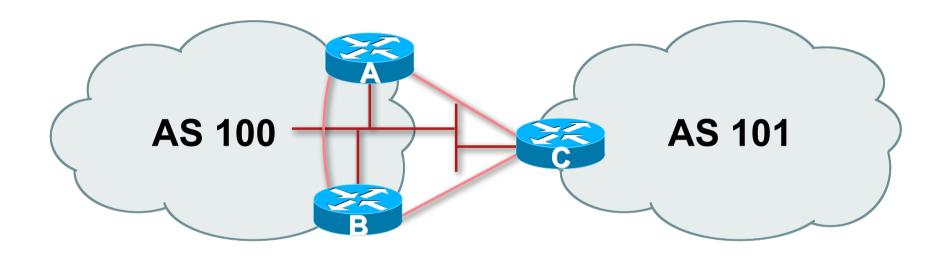
- BGP used internally (iBGP) and externally (eBGP)
- iBGP used to carry
   Some/all Internet prefixes across ISP backbone
   ISP's customer prefixes
- eBGP used to
   Exchange prefixes with other ASes
   Implement routing policy

#### **BGP/IGP** model used in ISP networks

Model representation



#### **External BGP Peering (eBGP)**



- Between BGP speakers in different AS
- Should be directly connected
- Never run an IGP between eBGP peers

PRICOT 2011 © 2011 Cisco Systems, Inc. All rights reserved.

14

## Internal BGP (iBGP)

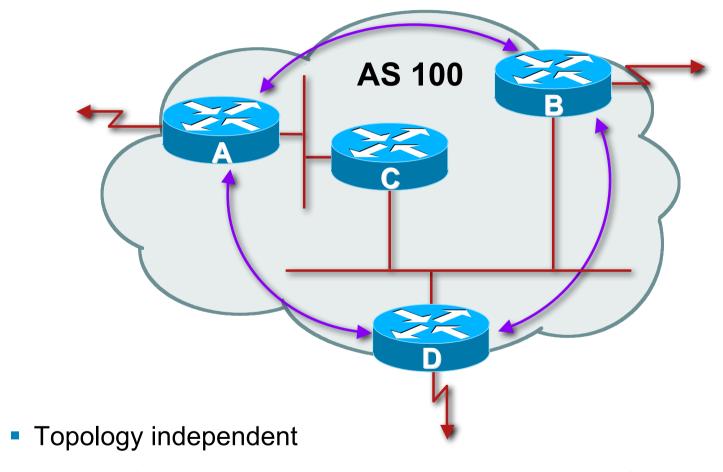
- BGP peer within the same AS
- Not required to be directly connected
   IGP takes care of inter-BGP speaker connectivity
- iBGP speakers must to be fully meshed:

They originate connected networks

They pass on prefixes learned from outside the ASN

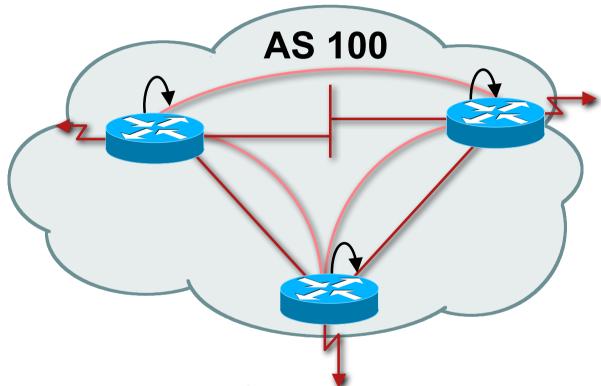
They do **not** pass on prefixes learned from other iBGP speakers

## **Internal BGP Peering (iBGP)**



 Each iBGP speaker must peer with every other iBGP speaker in the AS

#### **Peering to Loopback Interfaces**



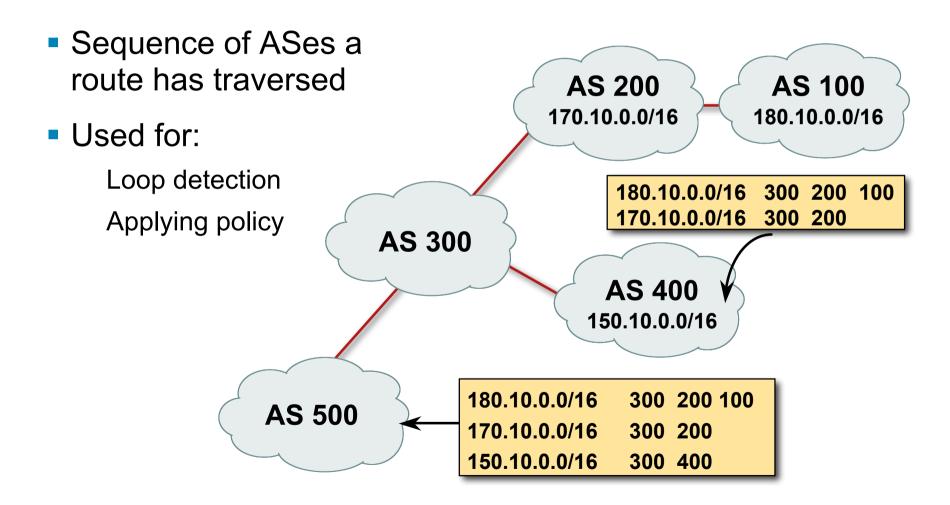
- Peer with loop-back interface
   Loop-back interface does not go down ever!
- Do not want iBGP session to depend on state of a single interface or the physical topology



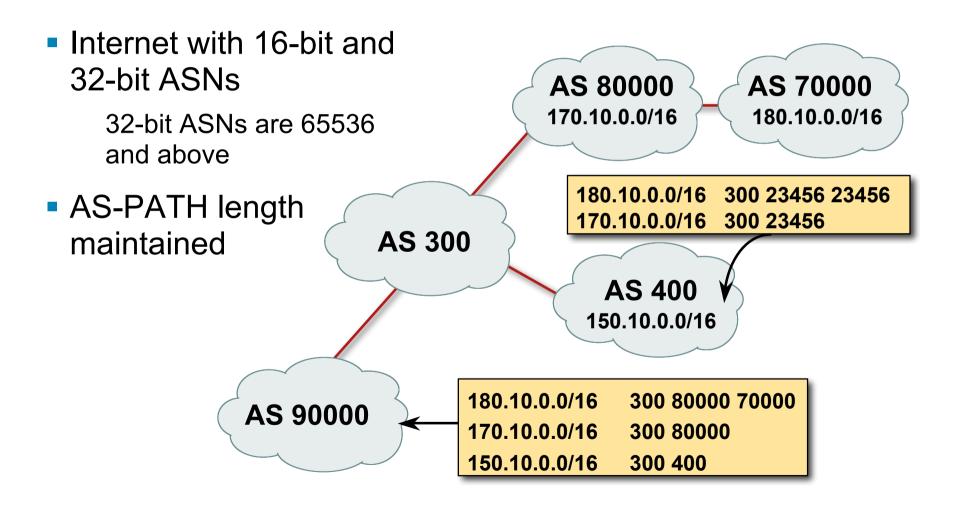
#### **BGP** Attributes

**Information about BGP** 

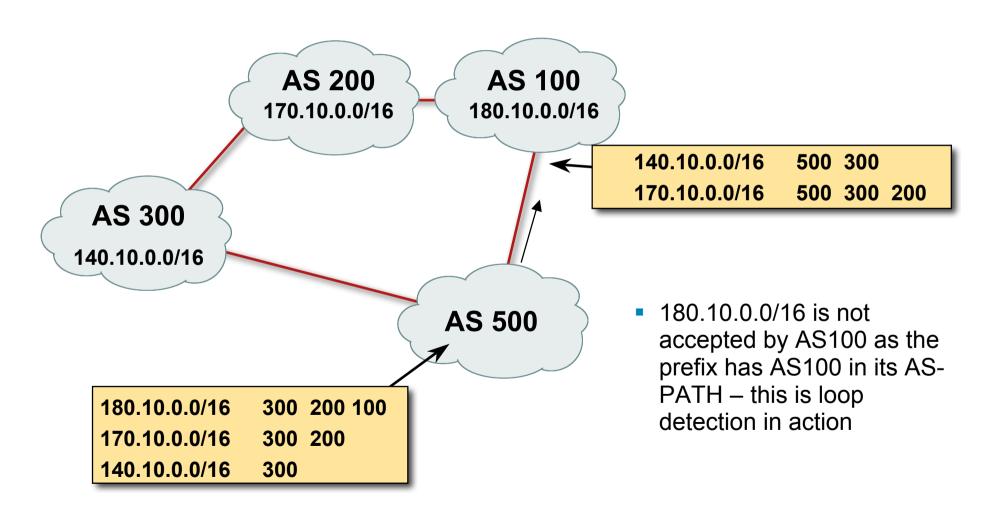
#### **AS-Path**



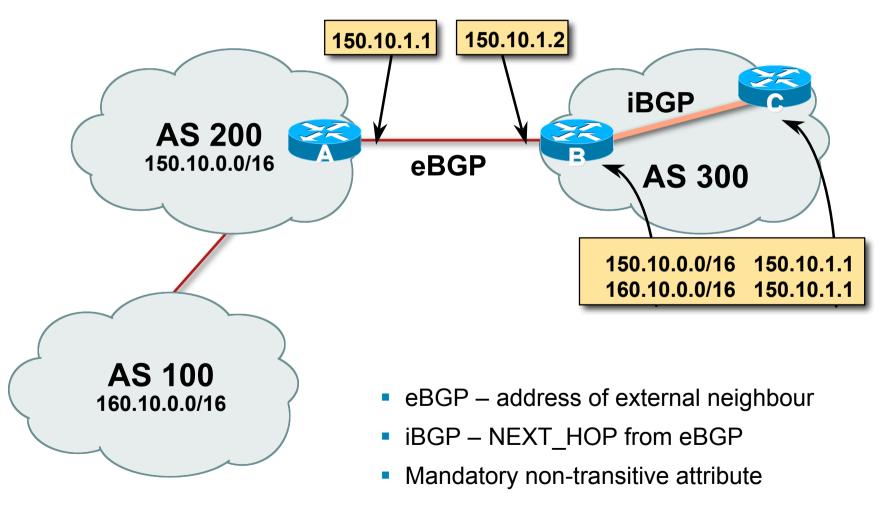
## AS-Path (with 16 and 32-bit ASNs)



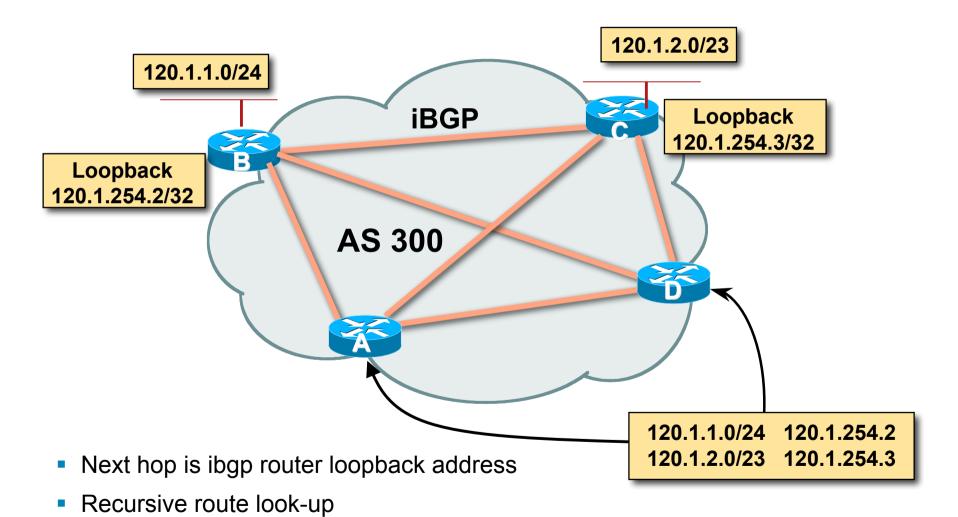
## **AS-Path loop detection**



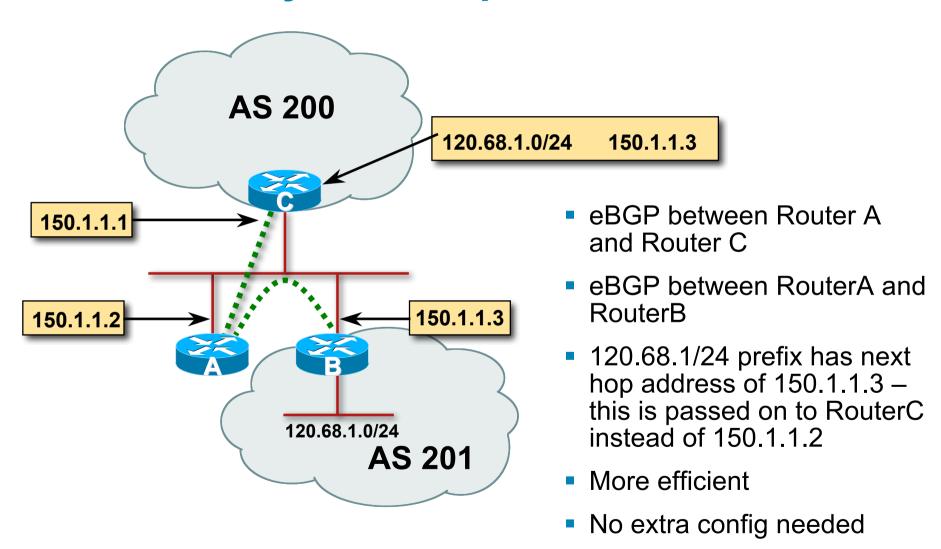
#### **Next Hop**



#### **iBGP Next Hop**



#### **Third Party Next Hop**



#### **Next Hop Best Practice**

 BGP default is for external next-hop to be propagated unchanged to iBGP peers

This means that IGP has to carry external next-hops

Forgetting means external network is invisible

With many eBGP peers, it is unnecessary extra load on IGP

 ISP Best Practice is to change external next-hop to be that of the local router

## **Next Hop (Summary)**

- IGP should carry route to next hops
- Recursive route look-up
- Unlinks BGP from actual physical topology
- Change external next hops to that of local router
- Allows IGP to make intelligent forwarding decision

## Origin

- Conveys the origin of the prefix
- Historical attribute
   Used in transition from EGP to BGP
- Transitive and Mandatory Attribute
- Influences best path selection
- Three values: IGP, EGP, incomplete

IGP – generated by BGP network statement

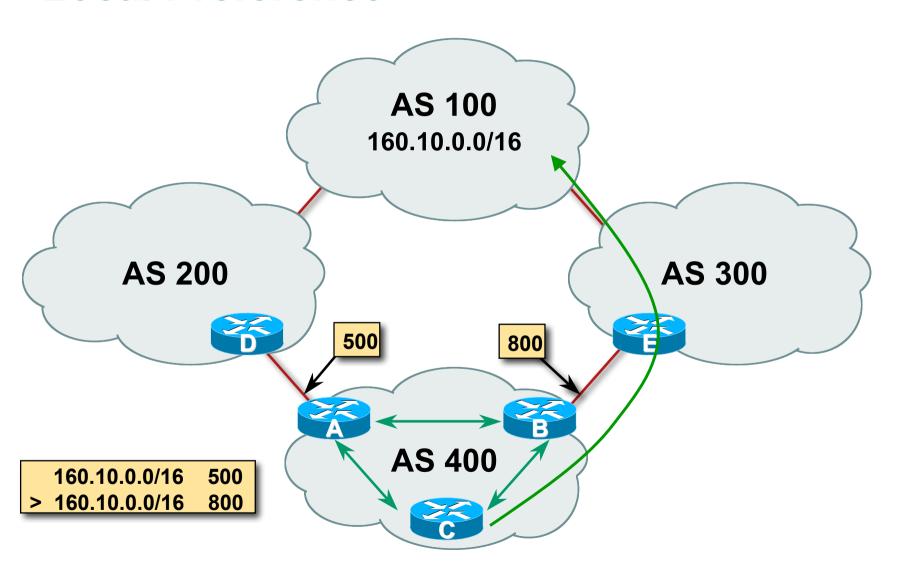
EGP – generated by EGP

incomplete - redistributed from another routing protocol

## **Aggregator**

- Conveys the IP address of the router or BGP speaker generating the aggregate route
- Optional & transitive attribute
- Useful for debugging purposes
- Does not influence best path selection

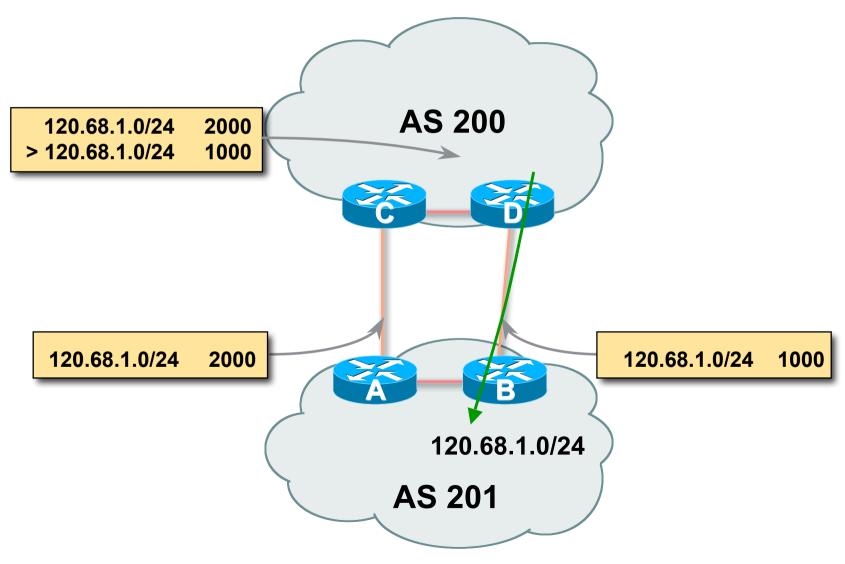
#### **Local Preference**



#### **Local Preference**

- Non-transitive and optional attribute
- Local to an AS non-transitive
   Default local preference is 100 (Cisco IOS)
- Used to influence BGP path selection determines best path for outbound traffic
- Path with highest local preference wins

## **Multi-Exit Discriminator (MED)**



#### **Multi-Exit Discriminator**

- Inter-AS non-transitive & optional attribute
- Used to convey the relative preference of entry points determines best path for inbound traffic
- Comparable if paths are from same AS
   Implementations have a knob to allow comparisons of MEDs from different ASes
- Path with lowest MED wins
- Absence of MED attribute implies MED value of zero (RFC4271)

#### Multi-Exit Discriminator "metric confusion"

MED is non-transitive and optional attribute

Some implementations send learned MEDs to iBGP peers by default, others do not

Some implementations send MEDs to eBGP peers by default, others do not

 Default metric varies according to vendor implementation

Original BGP spec (RFC1771) made no recommendation

Some implementations handled absence of metric as meaning a metric of 0

Other implementations handled the absence of metric as meaning a metric of  $2^{32}$ -1 (highest possible) or  $2^{32}$ -2

Potential for "metric confusion"

## **Community**

- Communities are described in RFC1997
   Transitive and Optional Attribute
- 32 bit integer

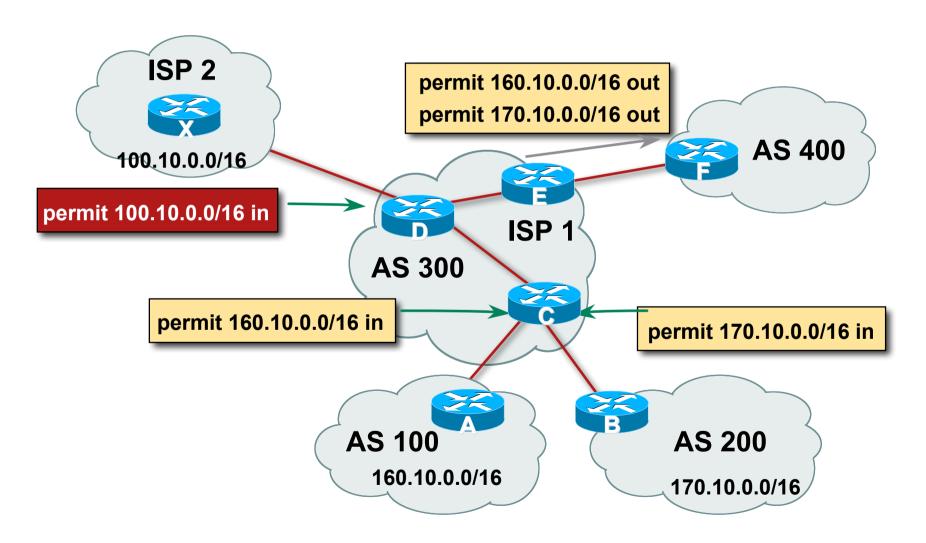
Represented as two 16 bit integers (RFC1998)

Common format is <local-ASN>:xx

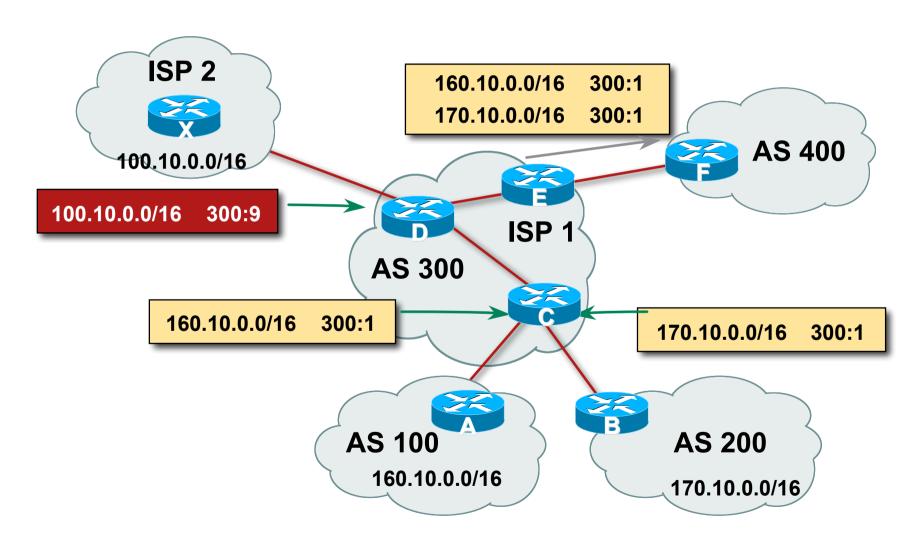
0:0 to 0:65535 and 65535:0 to 65535:65535 are reserved

- Used to group destinations
   Each destination could be member of multiple communities
- Very useful in applying policies within and between ASes

# **Community Example** (before)



# **Community Example** (after)



#### **Well-Known Communities**

Several well known communities

www.iana.org/assignments/bgp-well-known-communities

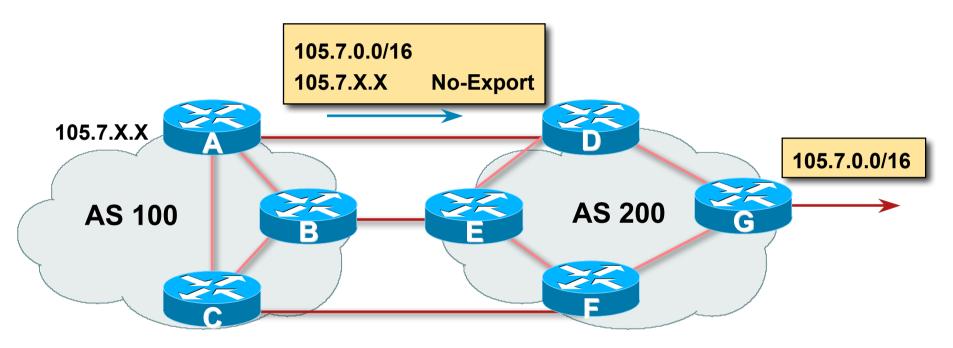
no-export
 65535:65281
 do not advertise to any eBGP peers

no-advertise
 do not advertise to any BGP peer

no-export-subconfed 65535:65283
 do not advertise outside local AS (only used with confederations)

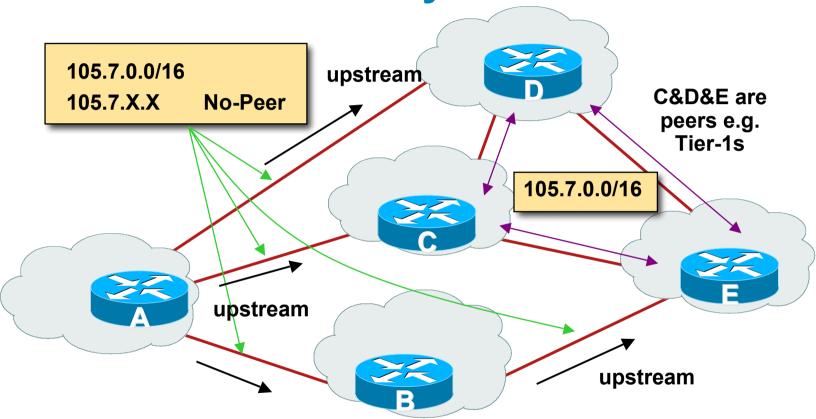
no-peer
 do not advertise to bi-lateral peers (RFC3765)

#### **No-Export Community**



- AS100 announces aggregate and subprefixes
   Intention is to improve loadsharing by leaking subprefixes
- Subprefixes marked with no-export community
- Router G in AS200 does not announce prefixes with no-export community set

**No-Peer Community** 



 Sub-prefixes marked with no-peer community are not sent to bi-lateral peers

They are only sent to upstream providers

## What about 4-byte ASNs?

Communities are widely used for encoding ISP routing policy

32 bit attribute

- RFC1998 format is now "standard" practice
   ASN:number
- Fine for 2-byte ASNs, but 4-byte ASNs cannot be encoded
- Solutions:

Use "private ASN" for the first 16 bits

Wait for www.ietf.org/internet-drafts/draft-ietf-idr-as4octetextcomm-generic-subtype-02.txt to be implemented

## **Community Implementation details**

Community is an optional attribute

Some implementations send communities to iBGP peers by default, some do not

Some implementations send communities to eBGP peers by default, some do not

Being careless can lead to community "confusion"

ISPs need consistent community policy within their own networks

And they need to inform peers, upstreams and customers about their community expectations



#### **BGP Path Selection Algorithm**

Why Is This the Best Path?

## BGP Path Selection Algorithm for IOS Part One

- Do not consider path if no route to next hop
- Do not consider iBGP path if not synchronised (Cisco IOS only)
- Highest weight (local to router)
- Highest local preference (global within AS)
- Prefer locally originated route
- Shortest AS path

## BGP Path Selection Algorithm for IOS Part Two

- Lowest origin codeIGP < EGP < incomplete</li>
- Lowest Multi-Exit Discriminator (MED)

If bgp deterministic-med, order the paths before comparing

(BGP spec does not specify in which order the paths should be compared. This means best path depends on order in which the paths are compared.)

If bgp always-compare-med, then compare for all paths otherwise MED only considered if paths are from the same AS (default)

## BGP Path Selection Algorithm for IOS Part Three

- Prefer eBGP path over iBGP path
- Path with lowest IGP metric to next-hop
- Lowest router-id (originator-id for reflected routes)
- Shortest Cluster-List
   Client must be aware of Route Reflector attributes!
- Lowest neighbour IP address

## **BGP Path Selection Algorithm**

In multi-vendor environments:

Make sure the path selection processes are understood for each brand of equipment

Each vendor has slightly different implementations, extra steps, extra features, etc

Watch out for possible MED confusion



#### Applying Policy with BGP

**Controlling Traffic Flow & Traffic Engineering** 

# Applying Policy in BGP: Why?

- Network operators rarely "plug in routers and go"
- External relationships:

Control who they peer with

Control who they give transit to

Control who they get transit from

Traffic flow control:

Efficiently use the scarce infrastructure resources (external link load balancing)

Congestion avoidance

Terminology: Traffic Engineering

## Applying Policy in BGP: How?

#### Policies are applied by:

Setting BGP attributes (local-pref, MED, AS-PATH, community), thereby influencing the path selection process

Advertising or Filtering prefixes

Advertising or Filtering prefixes according to ASN and AS-PATHs

Advertising or Filtering prefixes according to Community membership

## **Applying Policy with BGP: Tools**

• Most implementations have tools to apply policies to BGP:

Prefix manipulation/filtering

AS-PATH manipulation/filtering

Community Attribute setting and matching

 Implementations also have policy language which can do various match/set constructs on the attributes of chosen BGP routes



**Extending BGP** 

- Documented in RFC2842
- Capabilities parameters passed in BGP open message
- Unknown or unsupported capabilities will result in NOTIFICATION message
- Codes:

0 to 63 are assigned by IANA by IETF consensus 64 to 127 are assigned by IANA "first come first served" 128 to 255 are vendor specific

#### Current capabilities are:

0	Reserved	[RFC3392]
1	Multiprotocol Extensions for BGP-4	[RFC4760]
2	Route Refresh Capability for BGP-4	[RFC2918]
3	Outbound Route Filtering Capability	[RFC5291]
4	Multiple routes to a destination capability	[RFC3107]
5	Extended Next Hop Encoding	[RFC5549]
64	Graceful Restart Capability	[RFC4724]
65	Support for 4 octet ASNs	[RFC4893]
66	Deprecated	
67	Support for Dynamic Capability	[ID]
68	Multisession BGP	[ID]
69	Add Path Capability	[ID]

See www.iana.org/assignments/capability-codes

Multiprotocol extensions

This is a whole different world, allowing BGP to support more than IPv4 unicast routes

Examples include: v4 multicast, IPv6, v6 multicast, VPNs Another tutorial (or many!)

- Route refresh is a well known scaling technique covered shortly
- 32-bit ASNs have recently arrived
- The other capabilities are still in development or not widely implemented or deployed yet

#### **BGP for Internet Service Providers**

- BGP Basics
- Scaling BGP
- Using Communities
- Deploying BGP in an ISP network



## **BGP Scaling Techniques**

## **BGP Scaling Techniques**

 Original BGP specification and implementation was fine for the Internet of the early 1990s

But didn't scale

Issues as the Internet grew included:

Scaling the iBGP mesh beyond a few peers?

Implement new policy without causing flaps and route churning?

Keep the network stable, scalable, as well as simple?

#### **BGP Scaling Techniques**

Current Best Practice Scaling Techniques

Route Refresh

Peer-groups

Route Reflectors (and Confederations)

- Deploying 4-byte ASNs
- Deprecated Scaling Techniques
   Route Flap Damping



## **Dynamic Reconfiguration**

**Route Refresh** 

#### Route Refresh

- BGP peer reset required after every policy change Because the router does not store prefixes which are rejected by policy
- Hard BGP peer reset:
   Terminates BGP peering & Consumes CPU
  - Severely disrupts connectivity for all networks
- Soft BGP peer reset (or Route Refresh):
  - BGP peering remains active
  - Impacts only those prefixes affected by policy change

## **Route Refresh Capability**

- Facilitates non-disruptive policy changes
- For most implementations, no configuration is needed
   Automatically negotiated at peer establishment
- No additional memory is used
- Requires peering routers to support "route refresh capability" – RFC2918

## **Dynamic Reconfiguration**

- Use Route Refresh capability if supported find out from the BGP neighbour status display Non-disruptive, "Good For the Internet"
- If not supported, see if implementation has a workaround
- Only hard-reset a BGP peering as a last resort

Consider the impact to be equivalent to a router reboot



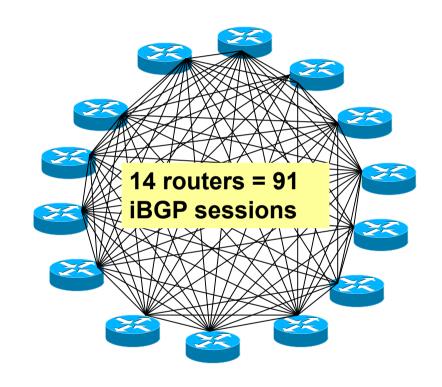
#### Route Reflectors

Scaling the iBGP mesh

## Scaling iBGP mesh

Avoid ½n(n-1) iBGP mesh

n=1000 ⇒ nearly half a million ibgp sessions!

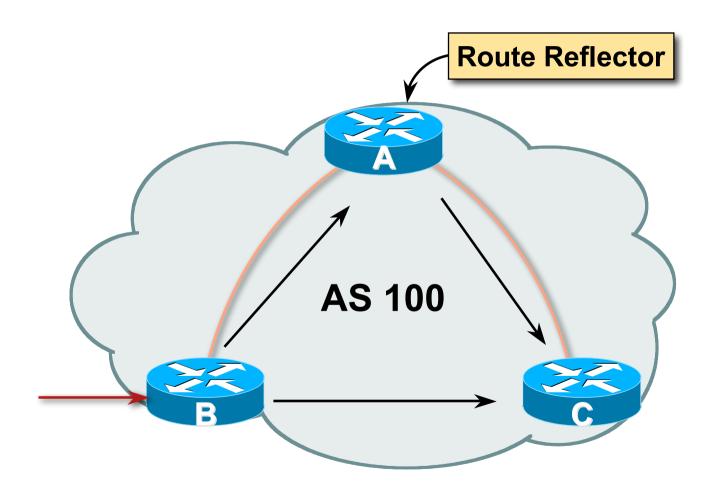


Two solutions

Route reflector – simpler to deploy and run

Confederation – more complex, has corner case advantages

## Route Reflector: Principle



#### **Route Reflector**

 Reflector receives path from clients and non-clients

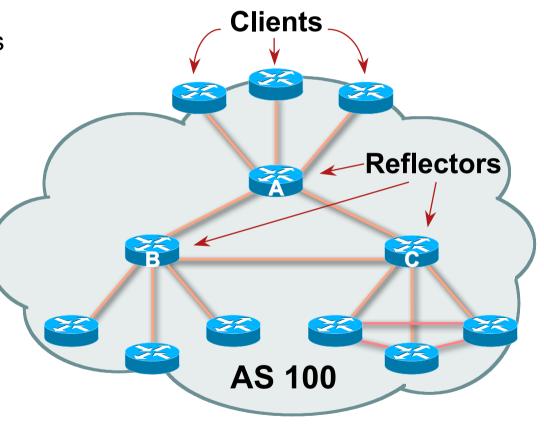
Selects best path

 If best path is from client, reflect to other clients and non-clients

 If best path is from non-client, reflect to clients only

Non-meshed clients

Described in RFC4456



## **Route Reflector: Topology**

- Divide the backbone into multiple clusters
- At least one route reflector and few clients per cluster
- Route reflectors are fully meshed
- Clients in a cluster could be fully meshed
- Single IGP to carry next hop and local routes

#### Route Reflector: Loop Avoidance

Originator\_ID attribute

Carries the RID of the originator of the route in the local AS (created by the RR)

Cluster\_list attribute

The local cluster-id is added when the update is sent by the RR Best to set cluster-id is from router-id (address of loopback) (Some ISPs use their own cluster-id assignment strategy – but needs to be well documented!)

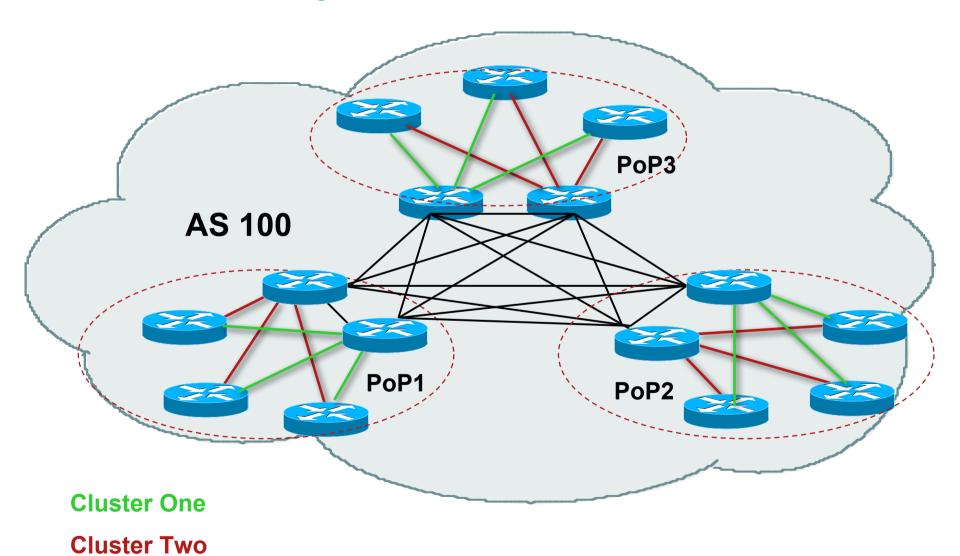
#### **Route Reflector: Redundancy**

• Multiple RRs can be configured in the same cluster – not advised!

All RRs in the cluster must have the same cluster-id (otherwise it is a different cluster)

- A router may be a client of RRs in different clusters
  - Common today in ISP networks to overlay two clusters redundancy achieved that way
  - → Each client has two RRs = redundancy

# Route Reflectors: Redundancy



#### **Route Reflector: Benefits**

- Solves iBGP mesh problem
- Packet forwarding is not affected
- Normal BGP speakers co-exist
- Multiple reflectors for redundancy
- Easy migration
- Multiple levels of route reflectors

#### Route Reflector: Deployment

• Where to place the route reflectors?

Always follow the physical topology!

This will guarantee that the packet forwarding won't be affected

Typical ISP network:

PoP has two core routers

Core routers are RR for the PoP

Two overlaid clusters

## **Route Reflector: Migration**

Typical ISP network:

Core routers have fully meshed iBGP
Create further hierarchy if core mesh too big
Split backbone into regions

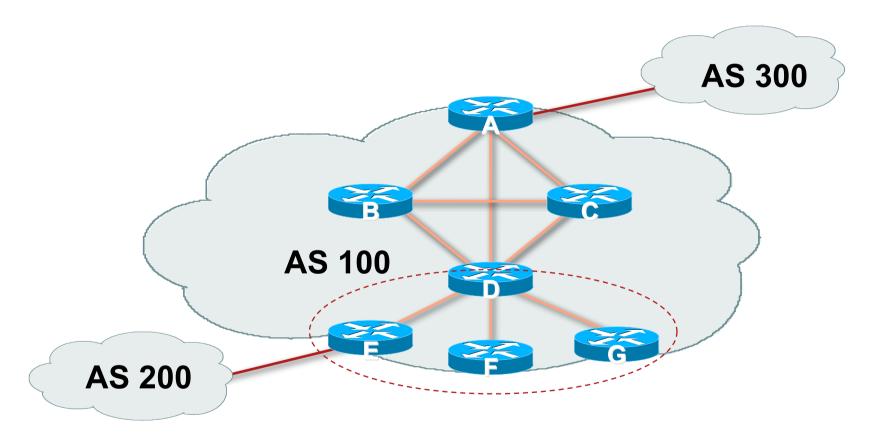
Configure one cluster pair at a time

Eliminate redundant iBGP sessions

Place maximum one RR per cluster

Easy migration, multiple levels

## **Route Reflector: Migration**



Migrate small parts of the network, one part at a time

APRICOT 2011 © 2011 Cisco Systems, Inc. All rights reserved.

74



#### **BGP Confederations**

#### **Confederations**

Divide the AS into sub-AS

eBGP between sub-AS, but some iBGP information is kept

Preserve NEXT\_HOP across the sub-AS (IGP carries this information)

Preserve LOCAL\_PREF and MED

- Usually a single IGP
- Described in RFC5065

## **Confederations (Cont.)**

Visible to outside world as single AS – "Confederation Identifier"

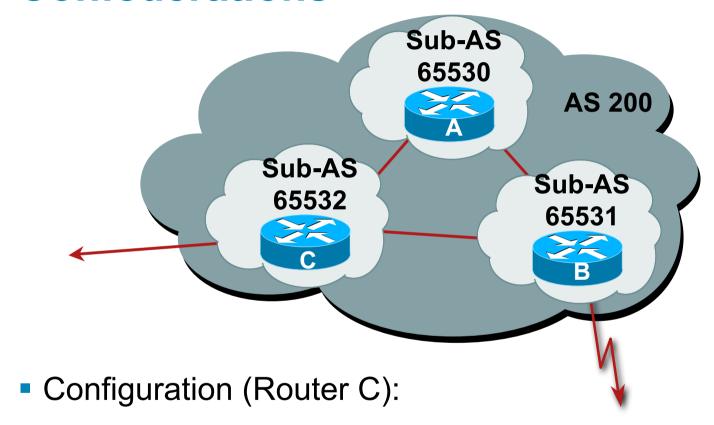
Each sub-AS uses a number from the private AS range (64512-65534)

iBGP speakers in each sub-AS are fully meshed

The total number of neighbours is reduced by limiting the full mesh requirement to only the peers in the sub-AS

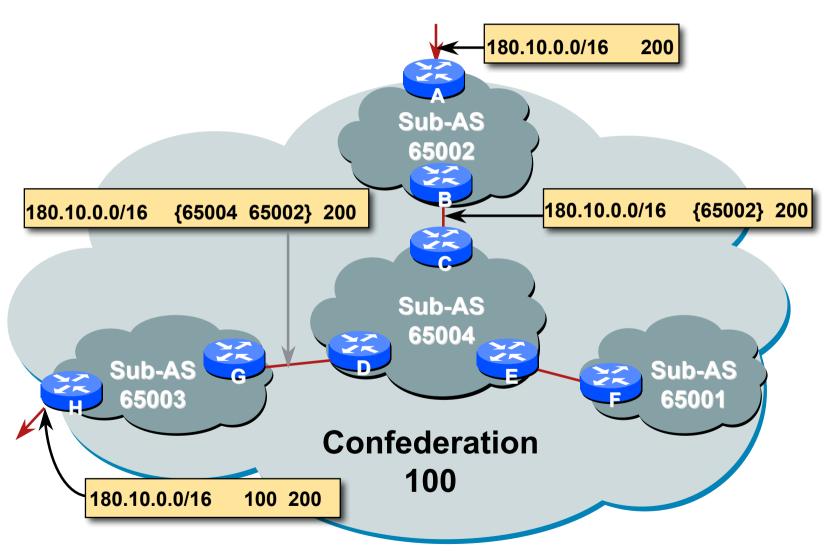
Can also use Route-Reflector within sub-AS

#### **Confederations**



bgp confederation identifier 200 bgp confederation peers 65530 65531 neighbor 141.153.12.1 remote-as 65530 neighbor 141.153.17.2 remote-as 65531

## **Confederations: AS-Sequence**



## **Route Propagation Decisions**

Same as with "normal" BGP:

From peer in same sub-AS → only to external peers

From external peers → to all neighbors

"External peers" refers to

Peers outside the confederation

Peers in a different sub-AS

Preserve LOCAL\_PREF, MED and NEXT\_HOP

#### **RRs or Confederations**

	Internet Connectivity	Multi-Level Hierarchy	Policy Control	Scalability	Migration Complexity
Confederations	Anywhere in the Network	Yes	Yes	Medium	Medium to High
Route Reflectors	Anywhere in the Network	Yes	Yes	Very High	Very Low

Most new service provider networks now deploy Route Reflectors from Day One

## More points about Confederations

 Can ease "absorbing" other ISPs into you ISP – e.g., if one ISP buys another

Or can use AS masquerading feature available in some implementations to do a similar thing

 Can use route-reflectors with confederation sub-AS to reduce the sub-AS iBGP mesh



## Deploying 32-bit ASNs

How to support customers using the extended ASN range

#### 32-bit ASNs

Standards documents

Description of 32-bit ASNs

www.rfc-editor.org/rfc/rfc4893.txt

Textual representation

www.rfc-editor.org/rfc/rfc5396.txt

New extended community

www.rfc-editor.org/rfc/rfc5668.txt

 AS 23456 is reserved as interface between 16-bit and 32-bit ASN world

## 32-bit ASNs – terminology

- 16-bit ASNsRefers to the range 0 to 65535
- 32-bit ASNs
   Refers to the range 65536 to 4294967295
   (or the extended range)
- 32-bit ASN pool
   Refers to the range 0 to 4294967295

## **Getting a 32-bit ASN**

Sample RIR policy

www.apnic.net/docs/policy/asn-policy.html

- From 1st January 2007
   32-bit ASNs were available on request
- From 1st January 2009
   32-bit ASNs were assigned by default
   16-bit ASNs were only available on request
- From 1st January 2010
   No distinction ASNs assigned from the 32-bit pool

### Representation

Representation of 0-4294967295 ASN range

Most operators favour traditional format (asplain)

A few prefer dot notation (X.Y):

asdot for 65536-4294967295, e.g 2.4

asdot+ for 0-4294967295, e.g 0.64513

But regular expressions will have to be completely rewritten for asdot and asdot+!!!

For example:

^[0-9]+\$ matches any ASN (16-bit and asplain)

This and equivalents extensively used in BGP multihoming configurations for traffic engineering

Equivalent regexp for asdot is: ^([0-9]+)|([0-9]+\.[0-9]+)\$

Equivalent regexp for asdot+ is: ^[0-9]+\.[0-9]+\$

## **Changes**

- 32-bit ASNs are backward compatible with 16-bit ASNs
- There is no flag day
- You do NOT need to:

Throw out your old routers
Replace your 16-bit ASN with a 32-bit ASN

You do need to be aware that:

Your customers will come with 32-bit ASNs

ASN 23456 is not a bogon!

You will need a router supporting 32-bit ASNs to use a 32-bit ASN locally

 If you have a proper BGP implementation, 32-bit ASNs will be transported silently across your network

#### How does it work?

 If local router and remote router supports configuration of 32-bit ASNs

BGP peering is configured as normal using the 32-bit ASN

 If local router and remote router does not support configuration of 32-bit ASNs

BGP peering can only use a 16-bit ASN

 If local router only supports 16-bit ASN and remote router/network has a 32-bit ASN

Compatibility mode is initiated...

### **Compatibility Mode:**

- Local router only supports 16-bit ASN and remote router uses 32bit ASN
- BGP peering initiated:

Remote asks local if 32-bit supported (BGP capability negotiation) When local says "no", remote then presents AS23456 Local needs to be configured to peer with remote using AS23456

BGP peering initiated (cont):

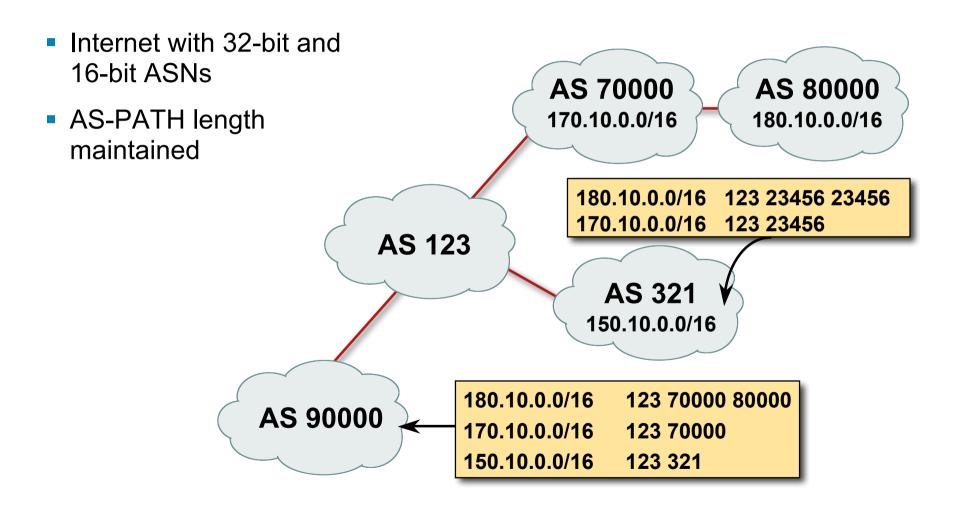
BGP session established using AS23456
32-bit ASN included in a new BGP attribute called AS4\_PATH
(as opposed to AS\_PATH for 16-bit ASNs)

Result:

16-bit ASN world sees 16-bit ASNs and 23456 standing in for 32-bit ASNs

32-bit ASN world sees 16 and 32-bit ASNs

#### **Example:**



## What has changed?

Two new BGP attributes:

AS4 PATH

Carries 32-bit ASN path info

AS4\_AGGREGATOR

Carries 32-bit ASN aggregator info

Well-behaved BGP implementations will simply pass these along if they don't understand them

AS23456 (AS\_TRANS)

### What do they look like?

### What do they look like?

• IPv4 prefix originated by AS196613 But 16-bit AS world view:

```
BGP-view1>sh ip bgp 145.125.0.0/20

BGP routing table entry for 145.125.0.0/20, version 113382

Paths: (1 available, best #1, table Default-IP-Routing-Table)

23456 12654 23456

204.69.200.25 from 204.69.200.25 (204.69.200.25)

Origin IGP, localpref 100, valid, external, best
```

Transition AS

#### If 32-bit ASN not supported:

- Inability to distinguish between peer ASes using 32-bit ASNs
   They will all be represented by AS23456
   Could be problematic for transit provider's policy
- Inability to distinguish prefix's origin AS
   How to tell whether origin is real or fake?
   The real and fake both represented by AS23456
   (There should be a better solution here!)
- Incorrect NetFlow summaries:

Prefixes from 32-bit ASNs will all be summarised under AS23456 Traffic statistics need to be measured per prefix and aggregated Makes it hard to determine peerability of a neighbouring network

## Implementations (Feb 2011)

- Cisco IOS-XR 3.4 onwards
- Cisco IOS-XE 2.3 onwards
- Cisco IOS 12.0(32)S12, 12.4(24)T, 12.2SRE, 12.2(33)SXI1 onwards
- Cisco NX-OS 4.0(1) onwards
- Quagga 0.99.10 (patches for 0.99.6)
- OpenBGPd 4.2 (patches for 3.9 & 4.0)
- Juniper JunOSe 4.1.0 & JunOS 9.1 onwards
- Redback SEOS
- Force10 FTOS7.7.1 onwards

http://as4.cluepon.net/index.php/Software\_Support for a complete list



## Route Flap Damping

**Network Stability for the 1990s** 

**Network Instability for the 21st Century!** 

## **Route Flap Damping**

- For many years, Route Flap Damping was a strongly recommended practice
- Now it is strongly discouraged as it appears to cause far greater network instability than it cures
- But first, the theory...

## **Route Flap Damping**

Route flap

Going up and down of path or change in attribute

BGP WITHDRAW followed by UPDATE = 1 flap

eBGP neighbour going down/up is NOT a flap

Ripples through the entire Internet

Wastes CPU

Damping aims to reduce scope of route flap propagation

# **Route Flap Damping (continued)**

Requirements

Fast convergence for normal route changes

History predicts future behaviour

Suppress oscillating routes

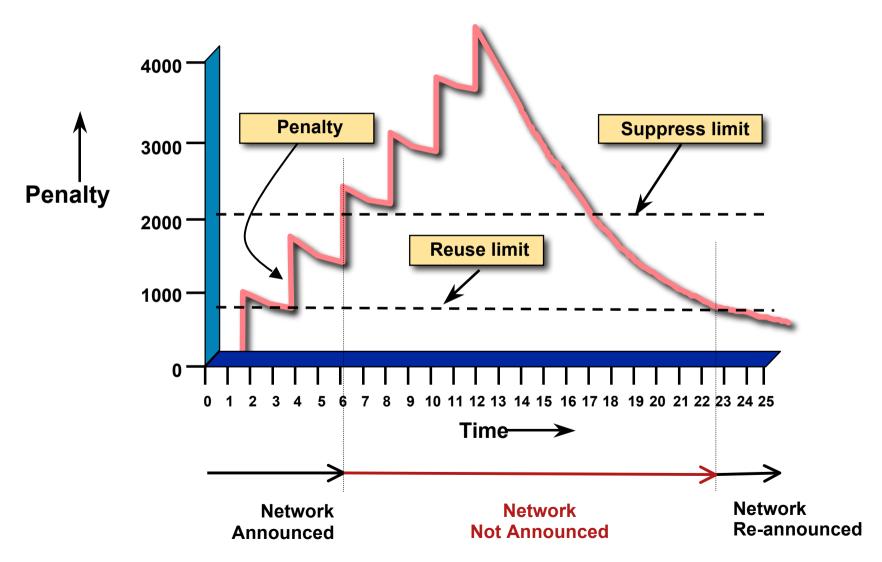
Advertise stable routes

Implementation described in RFC 2439

## **Operation**

- Add penalty (1000) for each flap
   Change in attribute gets penalty of 500
- Exponentially decay penalty half life determines decay rate
- Penalty above suppress-limit do not advertise route to BGP peers
- Penalty decayed below reuse-limit
   re-advertise route to BGP peers
   penalty reset to zero when it is half of reuse-limit

## **Operation**



## **Operation**

- Only applied to inbound announcements from eBGP peers
- Alternate paths still usable
- Controllable by at least:

Half-life

reuse-limit

suppress-limit

maximum suppress time

## Configuration

Implementations allow various policy control with flap damping

Fixed damping, same rate applied to all prefixes

Variable damping, different rates applied to different ranges of prefixes and prefix lengths

## **Route Flap Damping History**

- First implementations on the Internet by 1995
- Vendor defaults too severe

RIPE Routing Working Group recommendations in ripe-178, ripe-210, and ripe-229

http://www.ripe.net/ripe/docs

But many ISPs simply switched on the vendors' default values without thinking

#### **Serious Problems:**

 "Route Flap Damping Exacerbates Internet Routing Convergence"

Zhuoqing Morley Mao, Ramesh Govindan, George Varghese & Randy H. Katz, August 2002

- "What is the sound of one route flapping?"
   Tim Griffin, June 2002
- Various work on routing convergence by Craig Labovitz and Abha Ahuja a few years ago
- "Happy Packets"
   Closely related work by Randy Bush et al.

#### **Problem 1:**

#### One path flaps:

BGP speakers pick next best path, announce to all peers, flap counter incremented

Those peers see change in best path, flap counter incremented

After a few hops, peers see multiple changes simply caused by a single flap → prefix is suppressed

#### **Problem 2:**

 Different BGP implementations have different transit time for prefixes

Some hold onto prefix for some time before advertising Others advertise immediately

 Race to the finish line causes appearance of flapping, caused by a simple announcement or path change → prefix is suppressed

### **Solution:**

- Do NOT use Route Flap Damping whatever you do!
- RFD will unnecessarily impair access to your network and to the Internet
- More information contained in RIPE Routing Working Group recommendations:

www.ripe.net/ripe/docs/ripe-378.[pdf,html,txt]

### **BGP for Internet Service Providers**

- BGP Basics
- Scaling BGP
- Using Communities
- Deploying BGP in an ISP network



### Service Provider use of Communities

Some examples of how ISPs make life easier for themselves

### **BGP Communities**

- Another ISP "scaling technique"
- Prefixes are grouped into different "classes" or communities within the ISP network
- Each community means a different thing, has a different result in the ISP network

### **BGP Communities**

Communities are generally set at the edge of the ISP network

Customer edge: customer prefixes belong to different communities depending on the services they have purchased

Internet edge: transit provider prefixes belong to difference communities, depending on the loadsharing or traffic engineering requirements of the local ISP, or what the demands from its BGP customers might be

Two simple examples follow to explain the concept

- This demonstrates how communities might be used at the customer edge of an ISP network
- ISP has three connections to the Internet:
  - IXP connection, for local peers
  - Private peering with a competing ISP in the region
  - Transit provider, who provides visibility to the entire Internet
- Customers have the option of purchasing combinations of the above connections

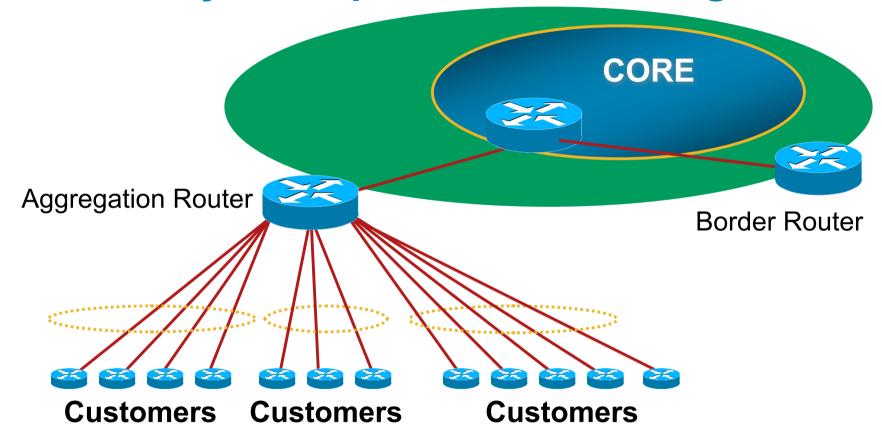
Community assignments:

IXP connection: community 100:2100

Private peer: community 100:2200

 Customer who buys local connectivity (via IXP) is put in community 100:2100

- Customer who buys peer connectivity is put in community 100:2200
- Customer who wants both IXP and peer connectivity is put in 100:2100 and 100:2200
- Customer who wants "the Internet" has no community set
   We are going to announce his prefix everywhere



 Communities set at the aggregation router where the prefix is injected into the ISP's iBGP

- No need to alter filters at the network border when adding a new customer
- New customer simply is added to the appropriate community

Border filters already in place take care of announcements

⇒ Ease of operation!

# **Community Example: Internet Edge**

- This demonstrates how communities might be used at the peering edge of an ISP network
- ISP has four types of BGP peers:

Customer

IXP peer

Private peer

Transit provider

- The prefixes received from each can be classified using communities
- Customers can opt to receive any or all of the above

# **Community Example: Internet Edge**

Community assignments:

Customer prefix: community 100:3000

IXP prefix: community 100:3100

Private peer prefix: community 100:3200

- BGP customer who buys local connectivity gets 100:3000
- BGP customer who buys local and IXP connectivity receives community 100:3000 and 100:3100
- BGP customer who buys full peer connectivity receives community 100:3000, 100:3100, and 100:3200
- Customer who wants "the Internet" gets everything

Gets default route originated by aggregation router

Or pays money to get all 220k prefixes

# **Community Example: Internet Edge**

 No need to create customised filters when adding customers

Border router already sets communities

Installation engineers pick the appropriate community set when establishing the customer BGP session

⇒ Ease of operation!

# **Community Example – Summary**

- Two examples of customer edge and internet edge can be combined to form a simple community solution for ISP prefix policy control
- More experienced operators tend to have more sophisticated options available

Advice is to start with the easy examples given, and then proceed onwards as experience is gained

### **ISP BGP Communities**

 There are no recommended ISP BGP communities apart from RFC1998

The five standard communities

www.iana.org/assignments/bgp-well-known-communities

Efforts have been made to document from time to time

totem.info.ucl.ac.be/publications/papers-elec-versions/draft-quoitin-bgp-comm-survey-00.pdf

But so far... nothing more... ⊗

Collection of ISP communities at www.onesc.net/communities

**NANOG Tutorial:** 

www.nanog.org/meetings/nanog40/presentations/BGPcommunities.pdf

ISP policy is usually published

On the ISP's website

Referenced in the AS Object in the IRR

within 3 business days of receipt of the request.

#### WHAT YOU CAN CONTROL

#### AS-PATH PREPENDS

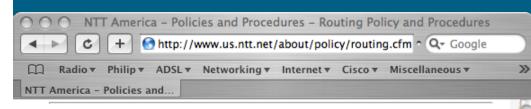
65054:XXX

1239 1239 1239 1239 ...

Sprint allows customers to use AS-path prepending to adjust route preference on the network. Such prepending will be received and passed on properly without notifying Sprint of your change in announcments.

Additionally, Sprint will prepend AS1239 to eBGP sessions with certain autonomous systems depending on a received community. Currently, the following ASes are supported: 1668, 209, 2914, 3300, 3356, 3549, 3561, 4635, 701, 7018, 702 and 8220.

String	Resulting AS Path to ASXXX				
65000:XXX	Do not advertise to ASXXX				
65001:XXX	1239 (default)	ISP Examples: Sprint			
65002:XXX	1239 1239	ioi Exampiosi opinit			
65003:XXX	1239 1239 1239				
65004:XXX	1239 1239 1239				
String	Resulting AS Path to ASXXX in A	usia			
65070:XXX	Do not advertise to ASXXX				
65071:XXX	1239 (default)				
65072:XXX	1239 1239				
65073:XXX	1239 1239 1239 1239 1239 1239				
65074:XXX					
String	Resulting AS Path to ASXXX in E	urope			
65050:XXX	Do not advertise to ASXXX				
65051:XXX	1239 (default)	More info at			
65052:XXX	1239 1239	https://www.sprint.net/index.php?p=policy_b			
65053:XXX	1239 1239 1239				



#### **BGP** customer communities

#### Customers wanting to alter local preference on their routes.

NTT Communications BGP customers may choose to affect our local preference on their routes by marking their routes with the following communities:

Community	Local-pref	<b>Description</b>
(default)	120	customer
2914:450	96	customer fallback
2914:460	98	peer backup
2914:470	100	peer
2914:480	110	customer backup
2914:490	120	customer default

### Customers wanting to alter their route announcements to other customers.

NTT Communications BGP customers may choose to prepend to all other NTT Communications BGP customers with the following communities:

Community	Description		
2914:411	prepends o/b to customer 1x		
2914:412	prepends o/b to customer 2x		
2914:413	prepends o/b to customer 3x		

### Customers wanting to alter their route announcements to peers.

NTT Communications BGP customers may choose to prepend to all NTT Communications peers with the following communities:

Community	Description	
2914:421	prepends o/b to peer 1x	
2914:422	prepends o/b to peer 2x	

# Some ISP Examples: NTT

#### More info at

www.us.ntt.net/about/policy/routing.cfm

# **ISP Examples:** Verizon Business Europe

```
aut-num: AS702
descr:
       Verizon Business EMEA - Commercial IP service provider in Eur
remarks: VzBi uses the following communities with its customers:
                   Set Local Pref 80 within AS702
         702:80
         702:120
                   Set Local Pref 120 within AS702
         702.20
                  Announce only to VzBi AS'es and VzBi customers
         702:30
                  Keep within Europe, don't announce to other VzBi AS
         702:1
                  Prepend AS702 once at edges of VzBi to Peers
         702:2
                  Prepend AS702 twice at edges of VzBi to Peers
         702:3
                   Prepend AS702 thrice at edges of VzBi to Peers
        Advanced communities for customers
         702:7020 Do not announce to AS702 peers with a scope of
                  National but advertise to Global Peers, European
                   Peers and VzBi customers.
         702:7001 Prepend AS702 once at edges of VzBi to AS702
                  peers with a scope of National.
         702:7002
                  Prepend AS702 twice at edges of VzBi to AS702
                  peers with a scope of National.
(more)
```

# **ISP Examples: Verizon Business Europe**

```
(more)
         702:7003 Prepend AS702 thrice at edges of VzBi to AS702
                 peers with a scope of National.
         702:8020 Do not announce to AS702 peers with a scope of
                  European but advertise to Global Peers, National
                  Peers and VzBi customers.
         702:8001 Prepend AS702 once at edges of VzBi to AS702
                  peers with a scope of European.
         702:8002 Prepend AS702 twice at edges of VzBi to AS702
                  peers with a scope of European.
         702:8003 Prepend AS702 thrice at edges of VzBi to AS702
                  peers with a scope of European.
         Additional details of the VzBi communities are located at:
         http://www.verizonbusiness.com/uk/customer/bqp/
mnt-by:
        WCOM-EMEA-RICE-MNT
        RTPE
source:
```

# Some ISP Examples BT Ignite

aut-num:	AS5400	Warrangan Baalahana		
<pre>descr: remarks:</pre>	Br ignite	European Backbone		
	<b>a</b> : t			
remarks:	Community			Community to
remarks:	Not annous	nce To peer:		AS prepend 5400
remarks:				
remarks:	5400:1000	All peers & Transi	ts	5400:2000
remarks:				
remarks:	5400:1500	All Transits		5400:2500
remarks:	5400:1501	Sprint Transit (AS	1239)	5400:2501
remarks:	5400:1502	SAVVIS Transit (AS	3561)	5400:2502
remarks:	5400:1503	Level 3 Transit (A	.s3356)	5400:2503
remarks:	5400:1504	AT&T Transit (AS70	18)	5400:2504
remarks:	5400:1506	GlobalCrossing Tra	ns (AS3549)	5400:2506
remarks:				
remarks:	5400:1001	Nexica (AS24592)		5400:2001
remarks:	5400:1002	Fujitsu (AS3324)		5400:2002
remarks:	5400:1004	C&W EU (1273)		5400:2004
<snip></snip>		<b>←</b>		
notify:	notify@eu	.bt.net	And mar	V
mnt-by:	CIP-MNT			
source:	RIPE		many mo	re!

# Some ISP Examples Level 3

```
aut-num:
             AS3356
              Level 3 Communications
descr:
<snip>
remarks:
remarks:
              customer traffic engineering communities - Suppression
remarks:
              64960:XXX - announce to AS XXX if 65000:0
remarks:
              65000:0 - announce to customers but not to peers
remarks:
              65000:XXX - do not announce at peerings to AS XXX
remarks:
remarks:
remarks:
              customer traffic engineering communities - Prepending
remarks:
              65001:0 - prepend once to all peers
remarks:
              65001:XXX - prepend once at peerings to AS XXX
remarks:
<snip>
remarks:
              3356:70 - set local preference to 70
              3356:80 - set local preference to 80
remarks:
remarks:
             3356:90 - set local preference to 90
remarks:
              3356:9999 - blackhole (discard) traffic
<snip>
mnt-by:
              LEVEL3-MNT
                                                   And many
source:
              RIPE
                                                   many more!
```

### **BGP for Internet Service Providers**

- BGP Basics
- Scaling BGP
- Using Communities
- Deploying BGP in an ISP network



## Deploying BGP in an ISP Network

Okay, so we've learned all about BGP now; how do we use it on our network??

# **Deploying BGP**

- The role of IGPs and iBGP
- Aggregation
- Receiving Prefixes
- Configuration Tips



### The role of IGP and iBGP

Ships in the night?

Or

**Good foundations?** 

### **BGP versus OSPF/ISIS**

Internal Routing Protocols (IGPs)

examples are ISIS and OSPF

used for carrying infrastructure addresses

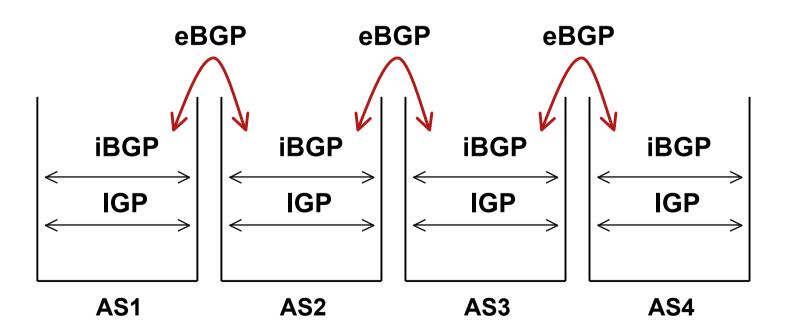
**NOT** used for carrying Internet prefixes or customer prefixes design goal is to minimise number of prefixes in IGP to aid scalability and rapid convergence

### **BGP versus OSPF/ISIS**

- BGP used internally (iBGP) and externally (eBGP)
- iBGP used to carry some/all Internet prefixes across backbone customer prefixes
- eBGP used to exchange prefixes with other ASes implement routing policy

### **BGP/IGP** model used in ISP networks

Model representation



### **BGP versus OSPF/ISIS**

### DO NOT:

distribute BGP prefixes into an IGP distribute IGP routes into BGP use an IGP to carry customer prefixes

YOUR NETWORK WILL NOT SCALE

# Injecting prefixes into iBGP

- Use iBGP to carry customer prefixes
   Don't ever use IGP
- Point static route to customer interface
- Enter network into BGP process
  - Ensure that implementation options are used so that the prefix always remains in iBGP, regardless of state of interface
  - i.e. avoid iBGP flaps caused by interface flaps



# Aggregation

**Quality or Quantity?** 

# **Aggregation**

- Aggregation means announcing the address block received from the RIR to the other ASes connected to your network
- Subprefixes of this aggregate may be:
  - Used internally in the ISP network
  - Announced to other ASes to aid with multihoming
- Unfortunately too many people are still thinking about class Cs, resulting in a proliferation of /24s in the Internet routing table

# **Aggregation**

- Address block should be announced to the Internet as an aggregate
- Subprefixes of address block should NOT be announced to Internet unless for traffic engineering purposes

(see BGP Multihoming Tutorial)

Aggregate should be generated internally Not on the network borders!

# **Announcing an Aggregate**

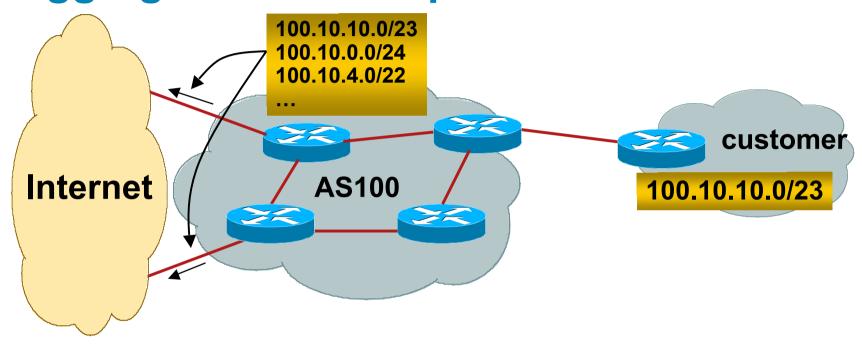
- ISPs who don't and won't aggregate are held in poor regard by community
- Registries publish their minimum allocation size Anything from a /20 to a /22 depending on RIR
   Different sizes for different address blocks
- No real reason to see anything longer than a /22 prefix in the Internet

BUT there are currently >180000 /24s!

 But: APNIC changed (Oct 2010) its minimum allocation size on all blocks to /24

IPv4 run-out is starting to have an impact

# **Aggregation – Example**



- Customer has /23 network assigned from AS100's /19 address block
- AS100 announces customers' individual networks to the Internet

# **Aggregation – Bad Example**

Customer link goes down

Their /23 network becomes unreachable

/23 is withdrawn from AS100's iBGP

 Their ISP doesn't aggregate its /19 network block

/23 network withdrawal announced to peers

starts rippling through the Internet

added load on all Internet backbone routers as network is removed from routing table Customer link returns

Their /23 network is now visible to their ISP

Their /23 network is readvertised to peers

Starts rippling through Internet

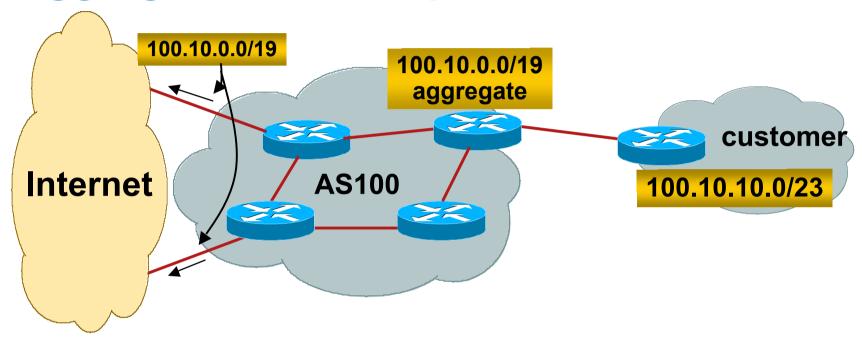
Load on Internet backbone routers as network is reinserted into routing table

Some ISP's suppress the flaps

Internet may take 10-20 min or longer to be visible

Where is the Quality of Service???

# **Aggregation – Example**



- Customer has /23 network assigned from AS100's /19 address block
- AS100 announced /19 aggregate to the Internet

### **Aggregation – Good Example**

- Customer link goes down
   their /23 network becomes
   unreachable
   /23 is withdrawn from AS100's
   iBGP
- /19 aggregate is still being announced
   no BGP hold down problems
   no BGP propagation delays
   no damping by other ISPs

- Customer link returns
- Their /23 network is visible again

The /23 is re-injected into AS100's iBGP

- The whole Internet becomes visible immediately
- Customer has Quality of Service perception

### **Aggregation – Summary**

Good example is what everyone should do!

Adds to Internet stability

Reduces size of routing table

Reduces routing churn

Improves Internet QoS for everyone

Bad example is what too many still do!

Why? Lack of knowledge?

Laziness?

#### Separation of iBGP and eBGP

 Many ISPs do not understand the importance of separating iBGP and eBGP

iBGP is where all customer prefixes are carried eBGP is used for announcing aggregate to Internet and for Traffic Engineering

 Do NOT do traffic engineering with customer originated iBGP prefixes

Leads to instability similar to that mentioned in the earlier bad example

Even though aggregate is announced, a flapping subprefix will lead to instability for the customer concerned

 Generate traffic engineering prefixes on the Border Router

## **The Internet Today (February 2011)**

#### Current Internet Routing Table Statistics

BGP Routing Table Entries	345357
Prefixes after maximum aggregation	155769
Unique prefixes in Internet	170883
Prefixes smaller than registry alloc	142680
/24s announced	180715
ASes in use	35825

### "The New Swamp"

Swamp space is name used for areas of poor aggregation

The original swamp was 192.0.0.0/8 from the former class C block

Name given just after the deployment of CIDR

The new swamp is creeping across all parts of the Internet Not just RIR space, but "legacy" space too

## "The New Swamp" RIR Space – February 1999

RIR blocks contribute 88% of the Internet Routing Table

Block	k Networks	Block	Networks	Block	Networks	Block	Networks
24/8	165	79/8	0	118/8	0	201/8	0
41/8	0	80/8	0	119/8	0	202/8	2276
58/8	0	81/8	0	120/8	0	203/8	3622
59/8	0	82/8	0	121/8	0	204/8	3792
60/8	<i>0</i> <b>3</b>	83/8	0	122/8	0	205/8	2584
61/8		84/8	0	123/8	0	206/8	3127
62/8	87	<i>85/8</i>	0	124/8	0	207/8	2723
63/8	20	86/8	0	125/8	0	208/8	2817
64/8	0	87/8	0	126/8	0	209/8	2574
65/8	0	88/8	0	173/8	0	210/8	617
66/8	0	89/8	0	174/8	0	211/8	0
67/8	0	90/8	0	186/8	0	212/8	717
68/8	0	91/8	0	187/8	0	213/8	1
69/8	0	96/8	0	189/8	0	216/8	943
70/8	0	97/8	0	190/8	0	217/8	0
71/8	0	98/8	0	192/8	6275	218/8	0
72/8	0	99/8	0	193/8	2390	219/8	0
73/8	0	112/8	0	194/8	2932	220/8	0
74/8	0	113/8	0	195/8	1338	221/8	0
75/8	0	114/8	0	196/8	513	222/8	0
76/8	0	115/8	0	198/8	4034		
77/8	0	116/8	0	199/8	3495		
78/8	0	117/8	0	200/8	1348		

## "The New Swamp" RIR Space – February 2010

RIR blocks contribute about 87% of the Internet Routing Table

Block	Networks	Block	Networks	Block	Networks	Block	Networks
24/8	3328	79/8	1119	118/8	1349	201/8	4136
41/8	3448	80/8	2335	119/8	1694	202/8	11354
58/8	1675	81/8	1709	120/8	531	203/8	11677
59/8	1575	82/8	1358	121/8	1756	204/8	5744
60/8	888	83/8	1357	122/8	2687	205/8	3037
61/8	2890	84/8	1341	123/8	2400	206/8	3951
62/8	2418	85/8	2492	124/8	2259	207/8	4635
63/8	3114	86/8	780	125/8	2514	208/8	6498
64/8	6601	87/8	1466	126/8	106	209/8	5536
65/8	3966	88/8	1068	173/8	1994	210/8	4977
66/8	7782	89/8	3168	174/8	1089	211/8	3130
67/8	3771	90/8	377	186/8	1223	212/8	3550
68/8	3221	91/8	4555	187/8	1501	213/8	3442
69/8	5280	96/8	778	189/8	3063	216/8	7645
70/8	2008	97/8	725	190/8	6945	217/8	3136
71/8	1327	98/8	1312	192/8	6952	218/8	1512
72/8	4050	99/8	288	193/8	6820	219/8	1303
73/8	4	112/8	883	194/8	5177	220/8	2108
74/8	5074	113/8	890	195/8	5325	221/8	980
75/8	1164	114/8	996	196/8	1857	222/8	1058
76/8	1034	115/8	1616	198/8	4504		
77/8	1964	116/8	1755	199/8	4372		
78/8	1397	117/8	1611	200/8	8884		

# "The New Swamp" Summary

- RIR space shows creeping deaggregation
   It seems that an RIR /8 block averages around 5000 prefixes (and upwards) once fully allocated
- Food for thought:

The 120 RIR /8s combined will cause:

635000 prefixes with 5000 prefixes per /8 density

762000 prefixes with 6000 prefixes per /8 density

Plus 12% due to "non RIR space deaggregation"

→ Routing Table size of 853440 prefixes

# "The New Swamp" Summary

- Rest of address space is showing similar deaggregation too
- What are the reasons?Main justification is traffic engineering
- Real reasons are:

Lack of knowledge

Laziness

Deliberate & knowing actions

### Efforts to improve aggregation

The CIDR Report

Initiated and operated for many years by Tony Bates
Now combined with Geoff Huston's routing analysis

www.cidr-report.org

Results e-mailed on a weekly basis to most operations lists around the world

Lists the top 30 service providers who could do better at aggregating

RIPE Routing WG aggregation recommendation

RIPE-399 — http://www.ripe.net/ripe/docs/ripe-399.html

# **Efforts to Improve Aggregation The CIDR Report**

- Also computes the size of the routing table assuming ISPs performed optimal aggregation
- Website allows searches and computations of aggregation to be made on a per AS basis

Flexible and powerful tool to aid ISPs

Intended to show how greater efficiency in terms of BGP table size can be obtained without loss of routing and policy information

Shows what forms of origin AS aggregation could be performed and the potential benefit of such actions to the total table size

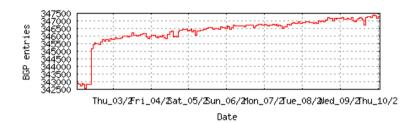
Very effectively challenges the traffic engineering excuse



#### **Status Summary**

#### **Table History**

Date	<b>Prefixes</b>	CIDR Aggregated
03-02-1	1 345793	203290
04-02-1	<b>1</b> 345917	203345
05-02-1	1 346361	203582
06-02-1	1 346524	203630
07-02-1	1 346746	203680
08-02-1	1 346840	203697
09-02-1	<b>1</b> 347143	203702
10-02-1	<b>1</b> 347139	203784



Plot: BGP Table Size

#### **AS Summary**

36701 Number of ASes in routing system

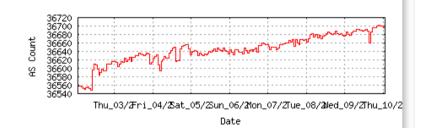
15546 Number of ASes announcing only one prefix

Largest number of prefixes announced by an AS AS6389: BELLSOUTH-NET-BLK - BellSouth.net Inc.

106679808 Largest address span announced by an AS (/32s)

AS4134: CHINANET-BACKBONE No.31, Jin-rong

Street



Plot: AS count

Plot: Average announcements per origin AS

Report: ASes ordered by originating address span Report: ASes ordered by transit address span

Report: Autonomous System number-to-name mapping (from Registry WHOIS data)

#### **Aggregation Summary**

The algorithm used in this report proposes aggregation only when there is a precise match using AS path so as to preserve traffic

#### **Aggregation Summary**

The algorithm used in this report proposes aggregation only when there is a precise match using AS path so as to preserve traffic transit policies. Aggregation is also proposed across non-advertised address space ('holes').

--- 19Feb11 ---

ASnum	NetsNow	NetsAggr	NetGain	9/	<sup>o</sup> Description
7.0mam		.tetorigg.		Gain	2 cour, p. cour
Table	348860	204803	144057	41.3%	All ASes
AS6389	3694	266	3428	92.8%	BELLSOUTH-NET-BLK - BellSouth.net Inc.
AS4323	2614	410	2204	84.3%	TWTC - tw telecom holdings, inc.
AS19262	1843	283	1560	84.6%	VZGNI-TRANSIT - Verizon Online LLC
AS4766	2307	837	1470	63.7%	KIXS-AS-KR Korea Telecom
AS22773	1268	88	1180	93.1%	ASN-CXA-ALL-CCI-22773-RDC - Cox Communications Inc.
AS4755	1419	341	1078	76.0%	TATACOMM-AS TATA Communications formerly VSNL is Leading ISP
AS6478	1510	468	1042	69.0%	ATT-INTERNET3 - AT&T Services, Inc.
AS1785	1787	763	1024	57.3%	AS-PAETEC-NET - PaeTec Communications, Inc.
AS28573	1232	309	923	74.9%	NET Servicos de Comunicao S.A.
AS7545	1628	720	908	55.8%	TPG-INTERNET-AP TPG Internet Pty Ltd
AS10620	1370	481	889	64.9%	Telmex Colombia S.A.
AS18566	1435	589	846	59.0%	COVAD - Covad Communications Co.
AS18101	930	154	776	83.4%	RELIANCE-COMMUNICATIONS-IN Reliance Communications Ltd.DAKC MUMBAI
AS7303	900	152	748	83.19	Telecom Argentina S.A.
AS24560	1113	377	736		AIRTELBROADBAND-AS-AP Bharti Airtel Ltd., Telemedia Services
AS4808	1046	323	723		CHINA169-BJ CNCGROUP IP network China169 Beijing Province Network
AS6503	1167	445	722		Axtel, S.A.B. de C.V.
AS3356	1190	490	700		LEVEL3 Level 3 Communications
AS11492	1280	601	679		CABLEONE - CABLE ONE, INC.
AS17488	950	275	675		HATHWAY-NET-AP Hathway IP Over Cable Internet
AS8151	1350	676	674		Uninet S.A. de C.V.
AS9498	764	129	635		BBIL-AP BHARTI Airtel Ltd.
AS17676	651	70	581		GIGAINFRA Softbank BB Corp.
AS855	633	58	575		CANET-ASN-4 - Bell Aliant Regional Communications, Inc.
AS7552	663	110	553		VIETEL-AS-AP Vietel Corporation
AS4780	767	226	541		SEEDNET Digital United Inc.
AC14420	C20				CORPORACION NACIONAL DE TELECOMUNICACIONEC. CNT ED



#### Top 20 Added Routes this week per Originating AS

Prefixes	ASnum	AS Description
		KIXS-AS-KR Korea Telecom
307	AS15475	NOL
153	AS18566	COVAD - Covad Communications Co.
		TE-AS TE-AS
		VPLSNET - VPLS Inc. d/b/a Krypt Technologies
		NEWSKIES-NETWORKS SES WORLD SKIES ARIN AS, for routing RIPE space.
		ERX-TANET-ASN1 Tiawan Academic Network (TANet) Information Center
60	AS11139	CWRIN CW BARBADOS
54	AS23650	CHINANET-JS-AS-AP AS Number for CHINANET jiangsu province backbone
		ETISALAT-MISR
	AS15706	
		MIT-GATEWAYS - Massachusetts Institute of Technology
		CNSCE-AS-KR CHUNGCHEONGNAMDO SEOCHEON OFFICE OF EDUCATION
		DATAINFO-ASN SC Data Media Info SRL
	AS33770	
		COLOMBIA TELECOMUNICACIONES S.A. ESP
		RGNET-3130 RGnet/PSGnet
		No Registry Entry
		CONECEL
30	AS56048	CMNET-BEIJING-AP China Mobile Communications Corporation

#### Top 20 Withdrawn Routes this week per Originating AS

Prefixes	<b>AS</b> num	AS Description
-330	AS36992	ETISALAT-MISR
-231	AS24863	LINKdotNET-AS
-125	AS50010	NAWRAS-AS Omani Qatari Telecommunications Company SAOC
-115	AS8452	TE-AS TE-AS
-79	AS9318	HANARO-AS Hanaro Telecom Inc.
-62	AS41843	ERTH-OMSK-AS CJSC "ER-Telecom Holding" Omsk branch
-61	AS15475	NOL
-56	AS17911	BRAINPK-AS-AP Brain Telecommunication Ltd.
-54	AS24835	RAYA-AS
-46	AS52026	TRUF-AS TRUF d.o.o.
-29	AS36935	Vodafone-EG
-28	AS27817	Red Nacional Académica de Tecnología Avanzada - RENATA



Report: Withdrawn Route count per Originating AS

#### **More Specifics**

A list of route advertisements that appear to be more specific than the original Class-based prefix mask, or more specific than the registry allocation size.

Top 20 ASes advertising more specific prefixes

More Specifics	Total Prefixes	ASnum	AS Description
3593	3694	AS6389	BELLSOUTH-NET-BLK - BellSouth.net Inc.
2407	2614	AS4323	TWTC - tw telecom holdings, inc.
2248	2307	AS4766	KIXS-AS-KR Korea Telecom
1777	1843	AS19262	VZGNI-TRANSIT - Verizon Online LLC
1698	1787	AS1785	AS-PAETEC-NET - PaeTec Communications, Inc.
1572	1628	AS7545	TPG-INTERNET-AP TPG Internet Pty Ltd
1509	1510	AS6478	ATT-INTERNET3 - AT&T Services, Inc.
1483	1527	AS20115	CHARTER-NET-HKY-NC - Charter Communications
1423	1435	AS18566	COVAD - Covad Communications Co.
1406	1419	AS4755	TATACOMM-AS TATA Communications formerly VSNL is Leading ISP
1396	1409	AS17974	TELKOMNET-AS2-AP PT Telekomunikasi Indonesia
1368	1370	AS10620	Telmex Colombia S.A.
1344	1350	AS8151	Uninet S.A. de C.V.
1271	1280	AS11492	CABLEONE - CABLE ONE, INC.
1232	1232	AS28573	NET Servicos de Comunicao S.A.
1226	1268	AS22773	ASN-CXA-ALL-CCI-22773-RDC - Cox Communications Inc.
1207	1299	AS2386	INS-AS - AT&T Data Communications Services
1165	1167	AS6503	Axtel, S.A.B. de C.V.
1155	1160	AS7011	FRONTIER-AND-CITIZENS - Frontier Communications of America, Inc.
1113	1370	AS7018	ATT-INTERNET4 - AT&T Services, Inc.

Report: ASes ordered by number of more specific prefixes

Report: More Specific prefix list (by AS)

Report: More Specific prefix list (ordered by prefix)



#### **Announced Prefixes**

Rank AS

Rank AS Type Originate Addr Space (pfx) Transit Addr space (pfx) Description
124 AS4755 ORG+TRN Originate: 3601920 /10.22 Transit: 10295296 /8.70 TATACOMM-AS TATA Communications formerly VSNL is

#### Aggregation Suggestions

AS Name

This report does not take into account conditions local to each origin AS in terms of policy or traffic engineering requirements, so this is an approximate guideline as to aggregation possibilities.

Current Wthdw Aggte Annce Redctn

			rrone menam niggee r		•
8 <u>AS4755</u>	TATACOMM-AS TATA Commun	nications formerly VSNL	1414 1124 46	336 1078	76.24%
Prefix	AS Path	Aggrega	tion Suggestion		
14.140.0.0/14	4777 2516 6453 4755				
14.140.0.0/22	4777 2516 6453 4755	<ul> <li>Withdrawn - matching</li> </ul>	aggregate 14.140.0.0/1	4 4777 2516	6453 4755
14.140.16.0/22	4777 2516 6453 4755	- Withdrawn - matching			
14.140.24.0/22	4777 2516 6453 4755	- Withdrawn - matching			
14.140.254.0/23	4777 2516 6453 4755	<ul> <li>Withdrawn - matching</li> </ul>	aggregate 14.140.0.0/1	4 4777 2516	6453 4755
49.32.0.0/12	4777 2516 6453 4755				
59.151.144.0/22	4608 1221 4637 6453	4755			
59.160.0.0/16	4777 2516 6453 4755				
59.160.0.0/22	4777 2516 6453 4755	- Withdrawn - matching			
59.160.4.0/22	4777 2516 6453 4755	- Withdrawn - matching			
59.160.5.0/24	4777 2516 6453 4755	<ul> <li>Withdrawn - matching</li> </ul>			
59.160.8.0/22	4777 2516 6453 4755	- Withdrawn - matching			
59.160.11.0/24	4777 2516 6453 4755	<ul> <li>Withdrawn - matching</li> </ul>			
59.160.12.0/22	4777 2516 6453 4755	<ul> <li>Withdrawn - matching</li> </ul>			
59.160.15.0/24	4777 2516 6453 4755	<ul> <li>Withdrawn - matching</li> </ul>			
59.160.16.0/21	4777 2516 6453 4755	<ul> <li>Withdrawn - matching</li> </ul>			
59.160.24.0/21	4777 2516 6453 4755				
59.160.24.0/24	4777 2516 6453 4755				
59.160.32.0/21	4777 2516 6453 4755	<ul> <li>Withdrawn - matching</li> </ul>			
59.160.34.0/24	4777 2516 6453 4755				
59.160.38.0/24	4777 2516 6453 4755	<ul> <li>Withdrawn - matching</li> </ul>			
59.160.44.0/22	4777 2516 6453 4755				
59.160.46.0/23	4777 2516 6453 4755	- Withdrawn - matching			
59.160.48.0/21	4777 2516 6453 4755	<ul> <li>Withdrawn - matching</li> </ul>			
59.160.48.0/24	4777 2516 6453 4755	- Withdrawn - matching			
59.160.56.0/21	4777 2516 6453 4755	<ul> <li>Withdrawn - matching</li> </ul>	aggregate 59.160.0.0/1	6 4777 2516	6453 4755
59.160.64.0/21	4777 2516 6453 4755	-			
59.160.71.0/24	4777 2516 6453 4755				
59.160.72.0/21	4777 2516 6453 4755				
59.160.73.0/24	4777 2516 6453 4755	-			
59.160.81.0/24	4777 2516 6453 4755				
59.160.83.0/24	4777 2516 6453 4755	- Withdrawn - matching			
59.160.88.0/22	4777 2516 6453 4755	- Withdrawn - matching	aggregate 59.160.0.0/1	6 4777 2516	6453 4755

#### **Announced Prefixes**

Rank AS Type Originate Addr Space (pfx) Transit Addr space (pfx) Description
168 AS18566 ORG+TRN Originate: 2395136 /10.81 Transit: 1024 /22.00 COVAD - Covad Communications Co.

#### **Aggregation Suggestions**

This report does not take into account conditions local to each origin AS in terms of policy or traffic engineering requirements, so this is an approximate guideline as to aggregation possibilities.

Rank AS	AS Name	Current Wthdw Aggte Annce Redctn %
19 <u>AS18566</u>	COVAD - Covad Communications Co.	1197 888 213 522 675 56.39%
Day 61	AS Path	Name and the Common time.
Prefix 64.81.22.0/24	AS Path 4777 2516 4565 18566	Aggregation Suggestion
64.81.96.0/21	4777 2516 4565 18566	
		Aphine assessment (A 01 06 0/01 A777 0516 A565 10566
64.81.96.0/24		tching aggregate 64.81.96.0/21 4777 2516 4565 18566
64.81.97.0/24 64.81.98.0/24		tching aggregate 64.81.96.0/21 4777 2516 4565 18566
		tching aggregate 64.81.96.0/21 4777 2516 4565 18566
64.81.99.0/24		tching aggregate 64.81.96.0/21 4777 2516 4565 18566
64.81.100.0/24		tching aggregate 64.81.96.0/21 4777 2516 4565 18566
64.81.101.0/24		tching aggregate 64.81.96.0/21 4777 2516 4565 18566
64.81.102.0/24		tching aggregate 64.81.96.0/21 4777 2516 4565 18566
64.81.103.0/24	4777 2516 4565 18566 - Withdrawn - ma	tching aggregate 64.81.96.0/21 4777 2516 4565 18566
64.81.104.0/22		
64.81.108.0/23	•	regate of 64.81.108.0/24 (4777 2516 4565 18566) and 64.81.109.0/24 (4777 25
64.81.108.0/24		gregated with 64.81.109.0/24 (4777 2516 4565 18566)
64.81.109.0/24 64.81.110.0/24	4777 2516 4565 18566 - Withdrawn - ac	gregated with 64.81.108.0/24 (4777 2516 4565 18566)
64.105.0.0/16	4777 2516 3356 18566	Aphine assessments (A 105 0 0/16 ATTT 0516 2056 10566
64.105.0.0/23		tching aggregate 64.105.0.0/16 4777 2516 3356 18566
64.105.4.0/22		regate of 64.105.4.0/23 (4777 2516 4565 18566) and 64.105.6.0/23 (4777 2516
64.105.4.0/23		gregated with 64.105.6.0/23 (4777 2516 4565 18566)
64.105.6.0/23		gregated with 64.105.4.0/23 (4777 2516 4565 18566)
64.105.8.0/23	4777 2516 3356 18566 - Withdrawn - ma	tching aggregate 64.105.0.0/16 4777 2516 3356 18566
64.105.10.0/23		
64.105.14.0/23	4777 2516 4565 18566	Aphina annuanta 64 105 0 0/16 4777 0516 2056 10566
64.105.16.0/24	4777 2516 3356 18566 - Withdrawn - ma	tching aggregate 64.105.0.0/16 4777 2516 3356 18566
64.105.17.0/24		A-N/
64.105.18.0/23		tching aggregate 64.105.0.0/16 4777 2516 3356 18566
64.105.20.0/22		regate of 64.105.20.0/23 (4777 2516 4565 18566) and 64.105.22.0/23 (4777 25
64.105.20.0/23		gregated with 64.105.22.0/23 (4777 2516 4565 18566)
64.105.22.0/23		gregated with 64.105.20.0/23 (4777 2516 4565 18566)
64.105.24.0/21	4777 2516 4565 18566	
64.105.32.0/20	•	regate of 64.105.32.0/21 (4777 2516 4565 18566) and 64.105.40.0/21 (4777 251
64.105.32.0/21	4777 2516 4565 18566 - Withdrawn - ac	gregated with 64.105.40.0/21 (4777 2516 4565 18566)
		) 4 6

### Importance of Aggregation

Size of routing table

Router Memory is not so much of a problem as it was in the 1990s

Routers can be specified to carry 1 million+ prefixes

Convergence of the Routing System

This is a problem

Bigger table takes longer for CPU to process

BGP updates take longer to deal with

BGP Instability Report tracks routing system update activity

http://bgpupdates.potaroo.net/instability/bgpupd.html

#### **The BGP Instability Report**

The BGP Instability Report is updated daily. This report was generated on 09 February 2011 06:12 (UTC+1000)

#### 50 Most active ASes for the past 7 days

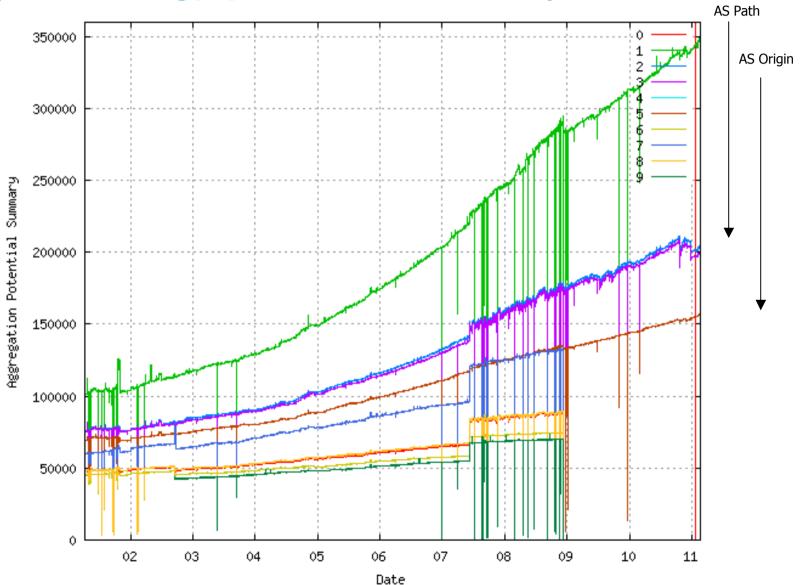
RANK	ASN	UPDs	%	Prefixes	UPDs/Prefix	AS NAME
1	47331	27907	2.03%	3230	8.64	TTNET TTNet A.S.
2	32528	19133	1.39%	8	2391.62	ABBOTT Abbot Labs
3	33475	17869	1.30%	215	83.11 RSN-1 - RockSolid Network, Inc.	
4	35931	15590	1.13%	6	2598.33	ARCHIPELAGO - ARCHIPELAGO HOLDINGS INC
5	9829	13373	0.97%	897	14.91	BSNL-NIB National Internet Backbone
6	17974	13186	0.96%	1409	9.36	TELKOMNET-AS2-AP PT Telekomunikasi Indonesia
7	9498	9752	0.71%	761	12.81	BBIL-AP BHARTI Airtel Ltd.
8	72	9613	0.70%	157	61.23	SCHLUMBERGER-AS Schlumberger Limited
9	11492	9432	0.69%	1280	7.37	CABLEONE - CABLE ONE, INC.
10	24923	9283	0.67%	10	928.30	SETTC South-East Transtelecom Joint Stock Co.
11	6503	9112	0.66%	1194	7.63	Axtel, S.A.B. de C.V.
12	25019	9079	0.66%	222	40.90	SAUDINETSTC-AS Autonomus System Number for SaudiNet
13	1785	7669	0.56%	1795	4.27	AS-PAETEC-NET - PaeTec Communications, Inc.
14	8452	7344	0.53%	923	7.96	TE-AS TE-AS
15	14522	7196	0.52%	423	17.01	Satnet
16	27738	7192	0.52%	211	34.09	Ecuadortelecom S.A.
17	6316	6798	0.49%	138	49.26	AS-PAETEC-NET - PaeTec Communications, Inc.
18	25549	6639	0.48%	25	265.56	AVANTEL-AS JSC Avantel
19	29951	6530	0.47%	52	125.58	SYPTEC-NOC - Syptec
20	16322	6442	0.47%	79	81.54	PARSONLINE PARSONLINE Autonomous System
21	1221	6218	0.45%	710	8.76	ASN-TELSTRA Telstra Pty Ltd
22	7011	6166	0.45%	1173	5.26	FRONTIER-AND-CITIZENS - Frontier Communications of America, Inc.
23	45595	5874	0.43%	426	13.79	PKTELECOM-AS-PK Pakistan Telecom Company Limited
0.4	7545	E7E9	0.400/	4004	2.40	TDC INITEDNIET AD TDC Intermet Dt. I tol



50 Most active Prefixes for the past 7 days

RANK	PREFIX	UPDs	%	Origin AS AS NAME
1	63.211.68.0/22	10173	0.69%	35931 ARCHIPELAGO - ARCHIPELAGO HOLDINGS INC
2	130.36.34.0/24	9565	0.65%	32528 ABBOTT Abbot Labs
3	130.36.35.0/24	9565	0.65%	32528 ABBOTT Abbot Labs
4	213.129.96.0/19	9255	0.63%	24923 SETTC South-East Transtelecom Joint Stock Co.
5	202.92.235.0/24	6772	0.46%	9498 BBIL-AP BHARTI Airtel Ltd.
6	216.126.136.0/22	6422	0.44%	6316 AS-PAETEC-NET - PaeTec Communications, Inc.
7	198.140.43.0/24	5346	0.37%	35931 ARCHIPELAGO - ARCHIPELAGO HOLDINGS INC
8	68.65.152.0/22	3728	0.25%	11915 TELWEST-NETWORK-SVCS-STATIC - TEL WEST COMMUNICATIONS LLC
9	80.245.240.0/20	3612	0.25%	35738 KVANT-AS Kvant ltd.
10	95.170.128.0/19	3545	0.24%	25549 AVANTEL-AS JSC Avantel
11	202.153.174.0/24	3301	0.23%	17408 ABOVE-AS-AP AboveNet Communications Taiwan
12	183.88.0.0/16	3299		45629 JASTEL-NETWORK-TH-AP Jasmine International Tower 45758 TRIPLETNET-AS-AP TripleT Internet Internet service provider Bangkok
13	223.206.0.0/16	3291	0.22%	45629 JASTEL-NETWORK-TH-AP Jasmine International Tower 45758 TRIPLETNET-AS-AP TripleT Internet Internet service provider Bangkok
14	206.184.16.0/24	3195	0.22%	174 COGENT Cogent/PSI
15	93.91.160.0/20	2963	0.20%	25549 AVANTEL-AS JSC Avantel
16	114.128.0.0/16	2931	0.20%	45629 JASTEL-NETWORK-TH-AP Jasmine International Tower 45758 TRIPLETNET-AS-AP TripleT Internet Internet service provider Bangkok
17	192.190.209.0/24	2806	0.19%	1221 ASN-TELSTRA Telstra Pty Ltd
18	192.190.214.0/24	2806	0.19%	1221 ASN-TELSTRA Telstra Pty Ltd
19	62.36.229.0/24	2462	0.17%	12479 UNI2-AS France Telecom Espana SA
20	213.108.216.0/21	2243	0.15%	49776 GORSET-AS Gorodskaya Set Ltd.
21	213.170.59.0/24	1706	0.12%	49600 LASEDA La Seda de Barcelona, S.A
22	208.54.82.0/24	1615	0.11%	701 UUNET - MCI Communications Services, Inc. d/b/a Verizon Business
23	159.18.255.0/24	1347	0.09%	6401 ALLST-6401 - Allstream Corp.
24	210.82.213.0/24	1311	0.09%	9929 CNCNET-CN China Netcom Corp.
25	210.82.212.0/24	1310	0.09%	9929 CNCNET-CN China Netcom Corp.
	210.82.252.0/24			9929 CNCNET-CN China Netcom Corp.
27	210 82 242 0/23	1307	n n9%	9929 CNCNFT-CN China Netcom Corn

# Aggregation Potential (source: bgp.potaroo.net/as2.0/)



## **Aggregation Summary**

Aggregation on the Internet could be MUCH better

35% saving on Internet routing table size is quite feasible

Tools are available

Commands on the routers are not hard

CIDR-Report webpage



## Receiving Prefixes

### **Receiving Prefixes**

 There are three scenarios for receiving prefixes from other ASNs

**Customer talking BGP** 

Peer talking BGP

Upstream/Transit talking BGP

 Each has different filtering requirements and need to be considered separately

## Receiving Prefixes: From Customers

- ISPs should only accept prefixes which have been assigned or allocated to their downstream customer
- If ISP has assigned address space to its customer, then the customer IS entitled to announce it back to his ISP
- If the ISP has NOT assigned address space to its customer, then:

Check the five RIR databases to see if this address space really has been assigned to the customer

The tool: whois

## Receiving Prefixes: From Customers

Example use of whois to check if customer is entitled to announce address space:

\$ whois -h whois.apnic.net 202.12.29.0

inetnum: 202.12.28.0 - 202.12.29.255

netname: APNIC-AP

descr: Asia Pacific Network Information Center

Portable – means its an assignment

to the customer, the customer can

announce it to you

descr: Level 1 - 33 Park Road.

descr: Milton QLD 4064

descr: Australia

country: AU

admin-c: AIC1-AP

tech-c: NO4-AP

mnt-by: APNIC-HM

changed: technical@apnic.net 19980918

status: ASSIGNED PORTABLE

source: APNIC

## Receiving Prefixes: From Customers

Example use of whois to check if customer is entitled to announce address space:

\$ whois -h whois.ripe.net 193.128.0.0

inetnum: 193.128.0.0 - 193.133.255.255

netname: UK-PIPEX-193-128-133
descr: Verizon UK Limited

country: GB

org: ORG-UA24-RIPE

admin-c: WERT1-RIPE tech-c: UPHM1-RIPE

status: ALLOCATED UNSPECIFIED

remarks: Please semant abuse notification to abuse@uk.uu.net

mnt-by: RIPE-NCC-HM-MNT

mnt-lower: AS1849-MNT mnt-routes: AS1849-MNT

mnt-routes: WCOM-EMEA-RICE-MNT

mnt-irt: IRT-MCI-GB

source: RIPE # Filtered

ALLOCATED – means that this is Provider Aggregatable address space and can only be announced by the ISP holding the allocation (in this case Verizon UK)

## Receiving Prefixes: From Peers

 A peer is an ISP with whom you agree to exchange prefixes you originate into the Internet routing table

Prefixes you accept from a peer are only those they have indicated they will announce

Prefixes you announce to your peer are only those you have indicated you will announce

## Receiving Prefixes: From Peers

Agreeing what each will announce to the other:

Exchange of e-mail documentation as part of the peering agreement, and then ongoing updates

OR

Use of the Internet Routing Registry and configuration tools such as the IRRToolSet

www.isc.org/sw/IRRToolSet/

## Receiving Prefixes: From Upstream/Transit Provider

- Upstream/Transit Provider is an ISP who you pay to give you transit to the WHOLE Internet
- Receiving prefixes from them is not desirable unless really necessary

Traffic Engineering – see BGP Multihoming Tutorial

Ask upstream/transit provider to either:

originate a default-route

OR

announce one prefix you can use as default

## Receiving Prefixes: From Upstream/Transit Provider

If necessary to receive prefixes from any provider, care is required.

Don't accept default (unless you need it)

Don't accept your own prefixes

For IPv4:

Don't accept private (RFC1918) and certain special use prefixes:

http://www.rfc-editor.org/rfc/rfc5735.txt

Don't accept prefixes longer than /24 (?)

For IPv6:

Don't accept certain special use prefixes:

http://www.rfc-editor.org/rfc/rfc5156.txt

Don't accept prefixes longer than /48 (?)

# Receiving Prefixes: From Upstream/Transit Provider

 Check Team Cymru's list of "bogons" www.team-cymru.org/Services/Bogons/http.html

For IPv4 also consult:

www.ietf.org/internet-drafts/draft-vegoda-no-more-unallocated-slash8s-00.txt

For IPv6 also consult:

www.space.net/~gert/RIPE/ipv6-filters.html

Bogon Route Server:

www.team-cymru.org/Services/Bogons/routeserver.html

Supplies a BGP feed (IPv4 and/or IPv6) of address blocks which should not appear in the BGP table

### **Receiving Prefixes**

Paying attention to prefixes received from customers, peers and transit providers assists with:

The integrity of the local network

The integrity of the Internet

Responsibility of all ISPs to be good Internet citizens



## Configuration Tips

Of passwords, tricks and templates

## iBGP and IGPs Reminder!

- Make sure loopback is configured on router iBGP between loopbacks, NOT real interfaces
- Make sure IGP carries loopback /32 address
- Consider the DMZ nets:
  - Use unnumbered interfaces?
  - Use next-hop-self on iBGP neighbours
  - Or carry the DMZ /30s in the iBGP
  - Basically keep the DMZ nets out of the IGP!

#### iBGP: Next-hop-self

- BGP speaker announces external network to iBGP peers using router's local address (loopback) as nexthop
- Used by many ISPs on edge routers

Preferable to carrying DMZ /30 addresses in the IGP

Reduces size of IGP to just core infrastructure

Alternative to using unnumbered interfaces

Helps scale network

Many ISPs consider this "best practice"

### **Limiting AS Path Length**

 Some BGP implementations have problems with long AS\_PATHS

Memory corruption

Memory fragmentation

 Even using AS\_PATH prepends, it is not normal to see more than 20 ASes in a typical AS\_PATH in the Internet today

The Internet is around 5 ASes deep on average

Largest AS\_PATH is usually 16-20 ASNs

### **Limiting AS Path Length**

Some announcements have ridiculous lengths of ASpaths:

This example is an error in one IPv6 implementation

```
*> 96.27.246.0/24 2497 1239 12026 12026 12026 12026 12026 12026 12026 12026 12026 12026 12026 12026 12026 12026 12026 12026 12026 12026 12026 12026 12026 12026 12026 12026 12026 12026 12026 12026 12026 12026 12026 12026 12026 12026 12026 12026 12026 12026 12026 12026 12026 12026 12026 12026 12026 12026 12026 12026 12026 12026 12026 12026 12026 12026 12026 12026 12026 12026 12026 12026 12026 12026 12026 12026 12026 12026 12026 12026 12026 12026 12026 12026 12026 12026 12026 12026 12026 12026 12026 12026 12026 12026 12026 12026 12026 12026 12026 12026 12026 12026 12026 12026 12026 12026 12026 12026 12026 12026 12026 12026 12026 12026 12026 12026 12026 12026 12026 12026 12026 12026 12026 12026 12026 12026 12026 12026 12026 12026 12026 12026 12026 12026 12026 12026 12026 12026 12026 12026 12026 12026 12026 12026 12026 12026 12026 12026 12026 12026 12026 12026 12026 12026 12026 12026 12026 12026 12026 12026 12026 12026 12026 12026 12026 12026 12026 12026 12026 12026 12026 12026 12026 12026 12026 12026 12026 12026 12026 12026 12026 12026 12026 12026 12026 12026 12026 12026 12026 12026 12026 12026 12026 12026 12026 12026 12026 12026 12026 12026 12026 12026 12026 12026 12026 12026 12026 12026 12026 12026 12026 12026 12026 12026 12026 12026 12026 12026 12026 12026 12026 12026 12026 12026 12026 12026 12026 12026 12026 12026 12026 12026 12026 12026 12026 12026 12026 12026 12026 12026 12026 12026 12026 12026 12026 12026 12026 12026 12026 12026 12026 12026 12026 12026 12026 12026 12026 12026 12026 12026 12026 12026 12026 12026 12026 12026 12026 12026 12026 12026 12026 12026 12026 12026 12026 12026 12026 12026 12026 12026 12026 12026 12026 12026 12026 12026 12026 12026 12026 12026 12026 12026 12026 12026 12026 12026 12026 12026 12026 12026 12026 12026 12026 12026 12026 12026 12026 12026 12026 12026 12026 12026 12026 12026 12026 12026 12026 12026 12026 12026 12026 12026 12026 12026 12026 12026 12026 12026 12026 12026 12026 12026 12026 12026 12026 12026 12026 12026 12026 12026 12026 12026 12026 12026 12026 12026 12026 12026 12
```

This example shows 21 prepends (for no obvious reason)

 If your implementation supports it, consider limiting the maximum AS-path length you will accept

#### **BGP TTL "hack"**

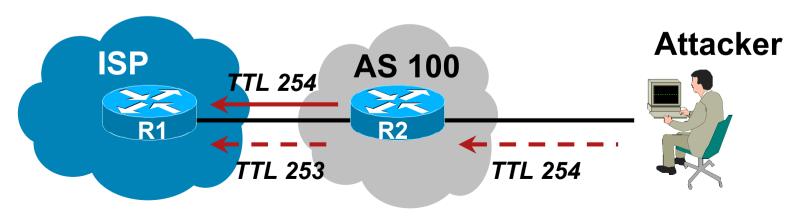
Implement RFC5082 on BGP peerings

(Generalised TTL Security Mechanism)

Neighbour sets TTL to 255

Local router expects TTL of incoming BGP packets to be 254

No one apart from directly attached devices can send BGP packets which arrive with TTL of 254, so any possible attack by a remote miscreant is dropped due to TTL mismatch



#### **BGP TTL "hack"**

#### TTL Hack:

Both neighbours must agree to use the feature TTL check is much easier to perform than MD5 (Called BTSH – BGP TTL Security Hack)

Provides "security" for BGP sessions

In addition to packet filters of course

MD5 should still be used for messages which slip through the TTL hack

See www.nanog.org/mtg-0302/hack.html for more details

#### **Templates**

Good practice to configure templates for everything

Vendor defaults tend not to be optimal or even very useful for ISPs

ISPs create their own defaults by using configuration templates

eBGP and iBGP examples follow

Also see Team Cymru's BGP templates

http://www.team-cymru.org/ReadingRoom/Documents/

# iBGP Template Example

- iBGP between loopbacks!
- Next-hop-self
   Keep DMZ and external point-to-point out of IGP
- Always send communities in iBGP
   Otherwise accidents will happen
- Hardwire BGP to version 4
   Yes, this is being paranoid!

### iBGP Template Example continued

Use passwords on iBGP session

Not being paranoid, VERY necessary

It's a secret shared between you and your peer

If arriving packets don't have the correct MD5 hash, they are ignored

Helps defeat miscreants who wish to attack BGP sessions

 Powerful preventative tool, especially when combined with filters and the TTL "hack"

# eBGP Template Example

BGP damping

Do **NOT** use it unless you understand the impact Do **NOT** use the vendor defaults without thinking

- Remove private ASes from announcements
   Common omission today
- Use extensive filters, with "backup"
  - Use as-path filters to backup prefix filters
  - Keep policy language for implementing policy, rather than basic filtering
- Use password agreed between you and peer on eBGP session

# eBGP Template Example continued

- Use maximum-prefix tracking
  - Router will warn you if there are sudden increases in BGP table size, bringing down eBGP if desired
- Limit maximum as-path length inbound
- Log changes of neighbour state
  - ...and monitor those logs!
- Make BGP admin distance higher than that of any IGP Otherwise prefixes heard from outside your network could override your IGP!!

### **Summary**

- Use configuration templates
- Standardise the configuration
- Be aware of standard "tricks" to avoid compromise of the BGP session
- Anything to make your life easier, network less prone to errors, network more likely to scale
- It's all about scaling if your network won't scale, then it won't be successful



## BGP Techniques for Internet Service Providers

Philip Smith <pfs@cisco.com>
APRICOT 2011
Hong Kong, SAR, China
15 - 25 February 2011